

# Northern Powergrid (Northeast) Plc

# Use of System Charging Statement

**Notice of Charges** 

Effective from

1 April 2026

Version 0.2

# **Version Control**

Version	Date	Description of version and any changes made
0.1	24 December 2024	This statement is based on version 0.1 of the common template developed during 2024.
0.2	03 April 2025	The form of this statement was approved by Ofgem on 31 March 2025.

A change-marked version of this statement can be provided upon request.

# Contents

	_
1. Introduction	5
Validity period	6
Contact details	6 8
2. Charge application and definitions	
The Supercustomer/Aggregated and site-specific billing approaches	8 9
Supercustomer/Aggregated billing and payment Supercustomer/Aggregated charges	9
Site-specific billing and payment	10
Site-specific billed charges	10
Components of Charges	11
Application of residual charges	11
Final demand sites	11
Residual charging bands	11 12
Time periods Application of capacity charges	12
Chargeable capacity	12
Exceeded capacity	13
Demand exceeded capacity	13
Generation exceeded capacity	13
Standby capacity for additional security on site	14
Minimum capacity levels	14 14
Application of charges for reactive power Demand chargeable reactive power	14
Generation chargeable reactive power	15
Allocation of charges	15
Generation charges for pre-2005 Designated EHV Properties	17
Provision of billing data	17
Out of area use of system charges	18
Licensed distribution network operator charges	18
Licence exempt distribution networks Full settlement metering	18 19
Difference metering	19
Gross settlement	19
Shared metering	20
3. Schedule of charges for use of the Distribution System	21
4. Schedule of line loss factors	22
Role of line loss factors in the supply of electricity	22
Calculation of line loss factors	22
Publication of line loss factors	23
5. Notes for Designated EHV Properties	24
EDCM nodal costs	24
Charges for new Designated EHV Properties	24
Charges for amended Designated EHV Properties	24
Demand side management	24 26
6. Electricity distribution rebates	
7. Accounting and administration services	26
8. Charges for electrical plant provided ancillary to the grant of Use of System	26
9. Schedule of fixed adders to recover Supplier of Last Resort and Eligible Bad Debt	
pass-through costs	26
Supplier of Last Resort	26

Eligible Bad Debt Tables of Fixed Adders	26 26
10. Non-Final Demand Sites	20
11. Back-up Connections	28
Appendix 1 - Glossary of Terms	30
Appendix 2 - Guidance notes	39
Background Meter point administration Your charges	39 39 41
Reducing your charges	41
Reactive power and reactive power charges	41
Site-specific EDCM charges Appendix 3 - Non-Final Demand Site Certificate	42 44
Annex 1 - Schedule of charges for use of the distribution system by LV and HV Designated Properties and Unmetered Supplies	45
Annex 2 - Schedule of charges for use of the distribution system by Designated EHV Properties (including LDNOs with Designated EHV Properties/end-users)	46
Annex 3 - Schedule of charges for use of the distribution system by preserved/additional	
LLF classes	51
Annex 4 - Charges applied to LDNOs with LV and HV end-users	52
Annex 5 - Schedule of line loss factors	56
Annex 6 - Charges for new or amended Designated EHV Properties	57
Annex 7 - Fixed adders for Supplier of Last Resort and Eligible Bad Debt pass-through costs	58

# 1. Introduction

- 1.1. This statement tells you about our charges and the reasons behind them. It has been prepared consistent with Standard Licence Condition 14 of our Electricity Distribution Licence. The main purpose of this statement is to provide our schedule of charges<sup>1</sup> for the use of our Distribution System and to provide the schedule of Line Loss Factors<sup>2</sup> that should be applied in Settlement to account for losses from the Distribution System. We have also included guidance notes in Appendix 2 to help improve your understanding of the charges we apply.
- 1.2. Within this statement we use terms such as 'Users' and 'Customers' as well as other terms which are identified with initial capitalisation. These terms are defined in the glossary.
- 1.3. This statement reflects the changes which have been introduced as a result of Market Wide Half Hourly Settlement (MHHS<sup>3</sup>). Although the existing arrangements will continue to apply for Non-Migrated MPANs, the MHHS arrangements will be effective for any MPAN that has Migrated, any difference in treatment are highlighted throughout the document.
- 1.4. The charges in this statement are calculated using the following methodologies as per the Distribution Connection and Use of System Agreement (DCUSA)<sup>4</sup>:
  - (a) Common Distribution Charging Methodology (CDCM); for Low Voltage and High Voltage (LV and HV) Designated Properties as per DCUSA Schedule 16;
  - (b) Extra-High Voltage Distribution Charging Methodology (EDCM); for Designated Extra-High Voltage (EHV) Properties as per DCUSA Schedule 18; and
  - (c) Price Control Disaggregation Model (PCDM); which calculates the discount percentages applied to tariffs in the CDCM and EDCM as per DCUSA Schedule 29.
- 1.5. Separate charges are calculated depending on the characteristics of the connection and whether the use of the Distribution System is for demand or generation purposes. Where a generation connection is seen to support the Distribution System the charges will be negative and the Supplier will receive credits for exported energy.
- 1.6. The application of charges to a premise can usually be referenced using the Line Loss Factor Class (LLFC)/DUoS Tariff ID contained in the charge tables. Further information

<sup>&</sup>lt;sup>1</sup> Charges can be positive or negative.

<sup>&</sup>lt;sup>2</sup> Known as adjustment factors in the Distribution Licence and commonly referred to as Loss Adjustment Factors. The schedule of Line Loss Factors will be provided in a revised statement shortly after the Line Loss Factors for the relevant year have been successfully audited by Elexon.

<sup>&</sup>lt;sup>3</sup> Information relating to the Market Wide HH Settlement Programme available from https://www.mhhsprogramme.co.uk/

<sup>&</sup>lt;sup>4</sup> The Distribution and Connection Use of System Agreement (DCUSA) available from <u>https://www.dcusa.co.uk/dcusa-document/digital-dcusa-document/</u>

on how to identify and calculate the charge that will apply for your premises is provided in the guidance notes in Appendix 2.

- 1.7. All charges in this statement are shown exclusive of VAT. Invoices will include VAT at the applicable rate.
- 1.8. The annexes that form part of this statement are also available in spreadsheet format<sup>5</sup>. This spreadsheet contains supplementary information used for charging purposes and a simple model to assist you to calculate charges. This spreadsheet can be downloaded from:

http://www.northernpowergrid.com/document-library/Charges

#### Validity period

- 1.9. This charging statement is valid for services provided from the effective from date stated on the front of this statement and remains valid until updated by a revised version or superseded by a statement with a later effective date.
- 1.10. When using this charging statement, care should be taken to ensure that the relevant statement or statements covering the period that is of interest are used.
- 1.11. Notice of any revision to the statement will be provided to Users of our Distribution System (with the exception of updates to Annex 6: New or Amended EHV sites which will be published as an addendum). The latest statements can be downloaded from:

# http://www.northernpowergrid.com/document-library/Charges

#### Contact details

1.12. If you have any questions about this statement please contact us at this address:

Regulatory Charges Lead Northern Powergrid Riverside House Colima Avenue Sunderland SR5 3XB email: <u>UoS.Charges@northernpowergrid.com</u>

1.13. All enquiries regarding connection agreements and reductions to maximum capacities should be addressed to:

Connection Record Maintenance Northern Powergrid

<sup>&</sup>lt;sup>5</sup> Northern Powergrid (Northeast) - 2026-27 Schedule of charges and other tables v0.1.xlsx

Riverside House Colima Avenue Sunderland SR5 3XB email: <u>connection.records@northernpowergrid.com</u>

- 1.14. All enquiries regarding increases to maximum capacities should be addressed to:
  - Get Connected Northern Powergrid Riverside House Colima Avenue Sunderland SR5 3XB email: <u>getconnected@northernpowergrid.com</u>

# 2. Charge application and definitions

2.1. The following section details how the charges in this statement are applied and billed to Users of our Distribution System.

# The Supercustomer/Aggregated and site-specific billing approaches

- 2.2. We utilise two billing approaches depending on the type of metering data received:
  - (a) The 'Supercustomer/Aggregated' approach for Customers for whom we receive aggregated consumption data through Settlement; and
  - (b) The 'Site-specific' approach for Customers for whom we receive site-specific consumption data through Settlement.
- 2.3. We receive aggregated consumption data through Settlement for:

Non-Migrated MPANs:

- (a) Domestic and non-domestic Customers for whom Non-Half Hourly (NHH) metering data is used in Settlement (i.e. Customers with MPANs which are registered to Measurement Class A);
- (b) Customers which are unmetered and are not settled as pseudo Half Hourly (HH) metered (i.e. Customers with MPANs which are registered to Measurement Class B);
- (c) Domestic Customers for whom HH metering data is used in Settlement (i.e. Customers with MPANs which are registered to Measurement Class F); and
- (d) Non-domestic Customers for whom HH metering data is used in Settlement and which have whole current (WC) metering (i.e. Customers with MPANs which are registered to Measurement Class G).

Migrated MPANs:

- (e) All Customers who have a Connection Type that indicates a Whole Current connection, i.e. with Connection Type 'W'.
- 2.4. We receive site specific consumption data through Settlement for:

Non-Migrated MPANs:

- (a) Customers for whom HH metering data is used in Settlement and which have current transformer (CT) metering (i.e. Customers with MPANs which are registered to measurement class C or E); and
- (b) Customers which are unmetered and settled as pseudo HH metered (i.e. Customers with MPANs which are registered to measurement class D).

Migrated MPANs:

(c) All Customers who have a Connection Type of 'L' Low Voltage, 'H' High Voltage,
 'E' Extra-High Voltage or 'U' Unmetered.

# Supercustomer/Aggregated billing and payment

- 2.5. The Supercustomer/Aggregated approach makes use of aggregated data obtained from Suppliers using the 'Aggregated DUoS Report' data flow for Non-Migrated MPANs, and the 'LDSO report for DUoS - aggregated data' message or the 'Embedded Network report for DUoS - aggregated data' message for Migrated MPANs.
- 2.6. Invoices are calculated on a periodic basis and sent to each User, for whom we transport electricity through our Distribution System. Invoices are reconciled, over a period of approximately 14 months to reflect later and more accurate consumption figures, (which will reduce to four months following MHHS implementation).
  - 2.7. The charges are applied on the basis of the LLFC/DUoS Tariff ID assigned to the MPAN, and the units consumed within the time periods specified in this statement. All LLFCs/DUoS Tariff IDs are assigned at our sole discretion based on the tariff application rules set out in the appropriate charging methodology or elsewhere in this statement. Please refer to the section 'Allocation of Charges' if you believe the allocated LLFC/DUoS Tariff ID or tariff is incorrect.

# Supercustomer/Aggregated charges

- 2.8. Supercustomer/Aggregated charges include the following components:
  - (a) a fixed charge pence/MPAN/day, there will only be one fixed charge applied to each MPAN; and
  - (b) unit charges pence/kilowatt-hour (kWh); three unit charges will apply depending on the time of day and the type of tariff for which the MPAN is registered.
- 2.9. Users who wish to supply electricity to Customers for whom we receive aggregated data through Settlement (see paragraph 2.3) will be allocated the relevant charge structure set out in Annex 1.
- 2.10. Identification of the appropriate charge can be made by cross reference to the LLFC/DUoS Tariff ID.
- 2.11. For Non-Migrated MPANs the Valid settlement Profile Class (PC)/Standard Settlement Configuration (SSC)/Meter Timeswitch Code (MTC) combinations for LLFCs where the Metering System is Measurement Class A or B are detailed in Market Domain Data (MDD). For Migrated MPANs the appropriate reference data is contained in Industry Standing Data (ISD).

- 2.12. Where an MPAN has an invalid Settlement combination, the 'Domestic Aggregated with Residual' fixed and unit charge will be applied as default until the invalid combination is corrected. Where there are multiple SSC/Time Pattern Regime (TPR) combinations for Non-Migrated MPANs, the default 'Domestic Aggregated with Residual' fixed and unit charge will be applied for each invalid SSC/TPR combination.
- 2.13. The 'Domestic Aggregated (related MPAN)' and 'Non-Domestic Aggregated (related MPAN)' charges are supplementary to their respective unrelated MPAN charge.

# Site-specific billing and payment

- 2.14. The site-specific billing and payment approach makes use of HH metering data at premises level received through Settlement.
- 2.15. Invoices are calculated on a periodic basis and sent to each User, for whom we transport electricity through our Distribution System. Where an account is based on estimated data, the account shall be subject to any adjustment which may be necessary following the receipt of actual data from the User.
- 2.16. The charges are applied on the basis of the LLFC/DUoS Tariff ID assigned to the MPAN (or the MSID for Central Volume Allocation (CVA) sites), and the units consumed within the time periods specified in this statement.
- 2.17. All LLFC/DUoS Tariff IDs are assigned at our sole discretion based on the tariff application rules set out in the appropriate charging methodology or elsewhere in this statement. Please refer to section 'Allocation of Charges' if you believe the allocated LLFC/DUoS Tariff ID is incorrect.

#### Site-specific billed charges

- 2.18. Site-specific billed charges may include the following components:
  - (a) a fixed charge, pence/MPAN/day or pence/MSID/day;
  - (b) a capacity charge, pence/kilovolt-ampere(kVA)/day, for Maximum Import Capacity (MIC) and/or Maximum Export Capacity (MEC);
  - (c) an excess capacity charge, pence/kVA/day, if a site exceeds its MIC/MEC;
  - (d) three unit charges, pence/kWh, depending on the time of day and the type of tariff for which the MPAN is registered; and
  - (e) a reactive power charge, pence/kilovolt-ampere reactive hour (kVArh), for each unit in excess of the reactive charge threshold.
- 2.19. Site-specific billed charges for properties that are under transitional protection arrangements for BSC Modification P432 or MHHS will include only fixed and unit charges in the same manner as Supercustomer/Aggregated charges, as described in 2.8.

- 2.20. Users who wish to supply electricity to Customers for whom we receive site-specific data through Settlement (see paragraph 2.4) will be allocated the relevant charge structure dependent upon the voltage and location of the Metering Point.
- 2.21. Fixed charges are generally levied on a pence per MPAN/MSID per day basis. Where two or more HH MPANs/MSIDs are located at the same point of connection (as identified in the Connection Agreement), with the same LLFC/DUoS Tariff ID, and registered to the same Supplier, only one daily fixed charge will be applied.
- 2.22. LV and HV Designated Properties will be charged in accordance with the CDCM and allocated the relevant charge structure set out in Annex 1.
- 2.23. Designated EHV Properties will be charged in accordance with the EDCM and allocated the relevant charge structure set out in Annex 2.
- 2.24. Where LV and HV Designated Properties or Designated EHV Properties have more than one point of connection (as identified in the connection agreement) then separate charges will be applied to each point of connection.

# Components of Charges

# Application of residual charges

2.25. The following sections explain the application of residual charges.

# Final demand sites

- 2.26. Residual charges are recovered through fixed charges for all Final Demand Sites. All Non-Final Demand Sites must submit a valid certificate, as described in Section 10, and upon receipt of a valid certificate will be allocated to the relevant 'No Residual' tariff.
- 2.27. All Back-up Connections must provide clear supporting documentary evidence to the reasonable satisfaction of the LDNO as described in Section 11, and upon receipt of sufficient evidence will be allocated to the relevant 'No residual' tariff.

# Residual charging bands

- 2.28. Residual charges are applied to Final Demand Sites on a banded basis, with all sites in a given charge band receiving the same residual charge. Domestic customers have a single charging band.
- 2.29. There are four non-domestic charging bands for each of the following groups:
  - (a) Designated Properties connected at LV, billing with no MIC;
  - (b) Designated Properties connected at LV, billing with MIC;
  - (c) Designated Properties connected at HV; and
  - (d) Designated EHV Properties.

- 2.30. All non-domestic Final Demand customers are allocated into one of the four charging bands, for each relevant charge structure.
- 2.31. The residual charging band boundaries are calculated nationally based upon data from all LDNOs. The method and timing for calculating the residual charging band boundaries and the method and timing for allocating customers into the residual charging bands are set out in Schedule 32 of DCUSA.
- 2.32. The boundaries for the residual bands can be found in the 'Schedule of charges and other tables' spreadsheet on our website, as well as the mapping between the DUoS tariff name and the TNUoS site charging band.

# Time periods

- 2.33. The time periods for the application of unit charges to LV and HV Designated Properties are detailed in Annex 1. We have not issued a notice to change the time bands.
- 2.34. The time periods for the application of unit charges to Unmetered Supply Exit Points are detailed in Annex 1. We have not issued a notice to change the time bands.
- 2.35. The time periods for the application of unit charges to Designated EHV Properties are detailed in Annex 2. We have not issued a notice to change the time bands.

### Application of capacity charges

2.36. The following sections explain the application of capacity charges and exceeded capacity charges.

#### Chargeable capacity

- 2.37. The chargeable capacity is, for each billing period, the MIC/MEC, as detailed below.
- 2.38. The MIC/MEC will be agreed with us at the time of connection or pursuant to a later change in requirements. Following such an agreement (be it at the time of connection or later) no reduction in MIC/MEC will be allowed for a 12 month period.
- 2.39. Reductions to the MIC/MEC may only be permitted once in a 12 month period. Where the MIC/MEC is reduced, the new lower level will be agreed with reference to the level of the Customer's maximum import and/or export demand respectively. The new MIC/MEC will be applied from the start of the next billing period after the date that the request was received. It should be noted that, where a new lower level is agreed, the original capacity may not be available in the future without the need for network reinforcement and associated charges.
- 2.40. In the absence of an agreement, the chargeable capacity, save for error or omission, will be based on the last MIC/MEC that we have previously agreed for the relevant

premise's connection. A Customer can seek to agree or vary the MIC/MEC by contacting us using the contact details in section 1.

### Exceeded capacity

2.41. Where a Customer takes additional, unauthorised capacity over and above the MIC/MEC, the excess will be classed as exceeded capacity. The exceeded portion of the capacity will be charged at the excess capacity charge p/kVA/day rate, based on the difference between the MIC/MEC and the actual capacity used. This will be charged for the full duration of the billing period in which the breach occurs.

#### Demand exceeded capacity

Demand Exceeded Capacity = max
$$\mathbb{E}\left(2 \times \sqrt{AI^2 + max(RI,RE)^2} - MIC, 0\right)$$

Where:

AI = Active import (kWh)

RI = Reactive import (kVArh)

RE = Reactive export (kVArh)

MIC = Maximum import capacity (kVA)

- 2.42. Only reactive import and reactive export values occurring at times of active import are used in the calculation. Where data for two or more MPANs is aggregated for billing purposes the HH consumption values are summated prior to the calculation above.
- 2.43. This calculation is completed for every half hour and the maximum value from the billing period is applied.

# Generation exceeded capacity

Generation Exceeded Capacity = maxim 
$$\left(2 \times \sqrt{AE^2 + max(RI,RE)^2} - MEC, 0\right)$$

Where:

AE = Active export (kWh)

RI = Reactive import (kVArh)

RE = Reactive export (kVArh)

MEC = Maximum export capacity (kVA)

2.44. Only reactive import and reactive export values occurring at times of active export are used in the calculation. Where data for two or more MPANs is aggregated for billing purposes the HH consumption values occurring at times of kWh export are summated prior to the calculation above.

2.45. This calculation is completed for every half hour and the maximum value from the billing period is applied.

#### Standby capacity for additional security on site

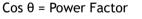
2.46. Where standby capacity charges are applied, the charge will be set at the same rate as that applied to normal MIC. Should a Customer's request for additional security of supply require the provision of capacity from two different sources, we reserve the right to charge for the capacity held at each source.

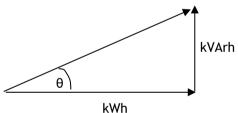
#### Minimum capacity levels

2.47. There is no minimum capacity threshold.

#### Application of charges for reactive power

- 2.48. When an individual HH metered MPAN's reactive power (measured in kVArh) at LV and HV Designated Properties exceeds 33% of its total active power (measured in kWh) in any given half hour, reactive power charges will apply. This threshold is equivalent to an average power factor of 0.95 during that half hour. Any reactive units in excess of the 33% threshold are charged at the rate appropriate to the particular charge.
- 2.49. Power Factor is calculated as follows:





2.50. The chargeable reactive power is calculated as follows:

#### Demand chargeable reactive power

Demand Chargeable kVArh = max 
$$\left( \max(RI,RE) - \left( \sqrt{\frac{1}{0.95^2} - 1} \times AI \right), 0 \right)$$

Where:

AI = Active import (kWh)

- RI = Reactive import (kVArh)
- RE = Reactive export (kVArh)

- 2.51. Only reactive import and reactive export values occurring at times of active import are used in the calculation. Where data for two or more MPANs is aggregated for billing purposes the HH consumption values are summated prior to the calculation above.
- 2.52. The square root calculation will be to two decimal places.
- 2.53. This calculation is completed for every half hour and the values summated over the billing period.

# Generation chargeable reactive power

Generation Chargeable kVArh = max 
$$\left( \max(RI,RE) - \left( \sqrt{\frac{1}{0.95^2} - 1} \times AE \right), 0 \right)$$

Where:

AE = Active export (kWh)

RI = Reactive import (kVArh)

RE = Reactive export (kVArh)

- 2.54. Only reactive import and reactive export values occurring at times of active export are used in the calculation. Where data for two or more MPANs is aggregated for billing purposes the HH consumption values are summated prior to the calculation above.
- 2.55. The square root calculation will be to two decimal places.
- 2.56. This calculation is completed for every half hour and the values summated over the billing period.

# Allocation of charges

- 2.57. It is our responsibility to apply the correct charges to each MPAN/MSID. The allocation of charges is based on the voltage of connection, import/export details including multiple MPANs, metering information, and, for some tariffs, the metering location.
- 2.58. We are responsible for deciding the voltage of connection. Generally, this is determined by where the metering is located and where responsibility for the electrical equipment transfers from us to the connected Customer.
- 2.59. We are also responsible for allocating non-domestic customers into their residual charging bands. Allocation into residual charging bands is determined by consumption for customers billed under the Supercustomer/Aggregated approach and for properties that are under transitional protection arrangements for BSC Modification

P432 or MHHS, and by the MIC for all other customers billed under the site specific approach.

- 2.60. The Supplier determines and provides us with the metering information and data to enable us to allocate charges. The metering information and data is likely to change over time if, for example, a Supplier changes an MPAN from non-domestic to domestic following a change of use at the premises. When we are notified this has happened, we will change the allocation of charges accordingly.
- 2.61. If it has been identified that a charge may have been incorrectly allocated due to the metering information and/or data then a request for investigation should be made to the Supplier.
- 2.62. Where it has been identified that a charge is likely to be incorrectly allocated due to: the wrong voltage of connection; import/export details; metering location; or allocation to residual charging band then a request to investigate the applicable charges should be made to us. Requests from persons other than the Customer or the current Supplier must be accompanied by a Letter of Authority from the Customer; the current Supplier must also acknowledge that they are aware a request has been made. Any request must be supported by an explanation of why it is believed that the current charge should be changed, along with supporting information including, where appropriate, photographs of metering positions or system diagrams. Any request to change the current charge that also includes a request for backdating must include justification as to why it is considered appropriate to backdate the change.
- 2.63. Where a residual charging band allocation cannot be resolved, the dispute process provided within DCUSA Schedule 32 should be followed.
- 2.64. An administration charge (covering our reasonable costs) may be made if a technical assessment or site visit is required, but we will not apply any charge where we agree to the change request.
- 2.65. Where we agree that the current LLFC/DUoS Tariff ID/charge should be changed, we will then allocate the appropriate set of charges for the connection. Any adjustment will be applied from the date of the request, back to either the date of the incorrect allocation; or up to the maximum period specified by the Limitation Act (1980) in England and Wales, which covers a six year period from the date of request; whichever is the shorter.
- 2.66. Any credit or additional charge will be issued to the relevant Supplier(s) effective during the period of the change.
- 2.67. Should we reject the request (as per paragraph 2.62) a justification will be provided to the requesting party. We shall not unreasonably withhold or delay any decision on a

request to change the charges applied and would expect to confirm our position on the request within three months of the date of request.

# Generation charges for pre-2005 Designated EHV Properties

- 2.68. Designated EHV Properties that were connected to the Distribution System under a pre-2005 connection charging policy are eligible for exemption from Use of System (UoS) charges for generation unless one of the following criteria has been met:
  - (a) 25 years have passed since their first energisation/connection date (i.e. Designated EHV Properties with energisation/Connection Agreements dated prior to 1 April 2005, and for which 25 years has passed since their first energisation/connection date will receive generation UoS charges from the next charging year following the expiry of their 25 years exemption, starting 1 April); or
  - (b) The person responsible for the Designated EHV Property has provided notice to us that they wish to opt in to generation UoS charges.

If a notice to opt in has been provided there will be no further opportunity to opt out.

2.69. Furthermore, if an exempt Customer makes an alteration to its export requirement then the Customer may be liable to be charged for the additional capacity required for energy imported or exported. For example, where a generator increases its export capacity the incremental increase in export capacity will attract UoS charges as other non-exempt generators.

# Provision of billing data

- 2.70. Where HH metering data is required for UoS charging and this is not provided in accordance with the BSC or the DCUSA through settlement processes, such metering data shall be provided by the User of the system in respect of each calendar month within five working days of the end of that calendar month.
- 2.71. The metering data shall identify the amount of energy conveyed across the Metering System in each half hour of each day and shall separately identify active and reactive import and export. Metering data provided to us shall be consistent with that received through the metering equipment installed.
- 2.72. Metering data shall be provided in an electronic format specified by us from time to time, and in the absence of such specification, metering data shall be provided in a comma-separated text file in the format of data flow D0036<sup>6</sup> for Non-Migrated MPANs, and the IF-21 message for Migrated MPANs (as agreed with us). The data shall be emailed to:

<sup>&</sup>lt;sup>6</sup> Data Transfer Catalogue available from <u>https://www.electralink.co.uk/dtc-catalogue</u>

## Duos.billing@northernpowergrid.com

2.73. We require details of reactive power imported or exported to be provided for all Measurement Class C and E sites for Non-Migrated MPANs, and for all Migrated MPANs with a Connection Type of 'L', 'H', or 'E'. It is also required for CVA sites and Exempt Distribution Network boundaries with difference metering. We reserve the right to levy a charge on Users who fail to provide such reactive data. In order to estimate missing reactive data, a power factor of 0.95 lag will be applied to the active consumption in any half hour.

# Out of area use of system charges

2.74. We do not operate networks outside our Distribution Services Area.

# Licensed distribution network operator charges

- 2.75. Licenced Distribution Network Operator (LDNO) charges are applied to LDNOs who operate Embedded Networks within our Distribution Services Area.
- 2.76. The charge structure for LV and HV Designated Properties embedded in networks operated by LDNOs will mirror the structure of the 'All-the-way' charge and is dependent upon the voltage of connection of each Embedded Network to our Distribution System. The relevant charge structures are set out in Annex 4.
- 2.77. Where a NHH metered MPAN has an invalid settlement combination, the 'LDNO HV: Domestic Aggregated with Residual' fixed and unit charge will be applied as default until the invalid combination is corrected. Where there are multiple SSC/TPR combinations for Non-Migrated MPANs, the default 'LDNO HV: Domestic Aggregated with Residual' fixed and unit charge will be applied for each invalid SSC/TPR combination.
- 2.78. The charge structure for Designated EHV Properties embedded in networks operated by LDNOs will be calculated individually using the EDCM. The relevant charge structures are set out in Annex 2.
- 2.79. For Nested Networks the relevant charging principles set out in DCUSA Schedule 21 will apply.

#### Licence exempt distribution networks

2.80. The Electricity and Gas (Internal Market) Regulations 2011<sup>7</sup> introduced obligations on owners of licence exempt distribution networks (sometimes called private networks) including a duty to facilitate access to electricity and gas suppliers for Customers within those networks.

<sup>&</sup>lt;sup>7</sup> The Electricity and Gas (Internal Market) Regulations 2011 available from http://www.legislation.gov.uk/uksi/2011/2704/contents/made

- 2.81. When Customers (both domestic and commercial) are located within a licence exempt distribution network and require the ability to choose their own Supplier this is called 'third party access'. These embedded Customers will require an MPAN so that they can have their electricity supplied by a Supplier of their choice.
- 2.82. Licence exempt distribution network owners can provide third party access using either full settlement metering, the difference metering approach or the shared metering approach<sup>8</sup>.

# Full settlement metering

- 2.83. This is where a licence exempt distribution network is set up so that each embedded installation has an MPAN and Metering System and therefore all Customers purchase electricity from their chosen Supplier. In this case there are no Settlement Metering Systems at the boundary between the licensed Distribution System and the licence exempt distribution network.
- 2.84. In this approach our UoS charges will be applied to each MPAN.

# Difference metering

2.85. This is where one or more, but not all, Customers on a licence exempt distribution network choose their own Supplier for electricity supply to their premises. Under this approach the Customers requiring third party access on the licence exempt distribution network will have their own MPAN and must have a HH Metering System.

# **Gross settlement**

- 2.86. Where one of our MPANs (prefix 15) is embedded within a licence exempt distribution network connected to our Distribution System, and a dispensation for difference metering is in place for settlement purposes, and we receive gross measurement data for the boundary MPAN, we will continue to charge the boundary MPAN Supplier for use of our Distribution System. No charges will be levied by us directly to the Customer or Supplier of the embedded MPAN(s) connected within the licence exempt distribution network.
- 2.87. We require that gross metered data for the boundary of the connection is provided to us. Until a new industry data flow is introduced for the sending of such gross data, gross metered data shall:
  - (a) be provided in a text file in the format of the D0036 data flow;
  - (b) the text file shall be emailed to <a href="mailto:Duos.billing@northernpowergrid.com">Duos.billing@northernpowergrid.com</a>;

<sup>&</sup>lt;sup>8</sup> Elexon's guide is available from <u>https://www.elexon.co.uk/guidance-note/third-party-access-licence-exempt-distribution-networks/</u>

- (c) the title of the email should also contain the phrase "gross data for difference metered private network" and contain the metering reference specified by us in place of the Settlement MPAN; and
- (d) the text filename shall be formed of the metering reference specified by us followed by a hyphen and followed by a timestamp in the format YYYYMMDDHHMMSS and followed by ".txt".
- 2.88. For the avoidance of doubt, the reduced difference metered measurement data for the boundary connection that is to enter Settlement should continue to be sent using the Settlement MPAN.

# Shared metering

- 2.89. This is where one or more Customers on a licence exempt distribution network choose their own Supplier for electricity supply to their premises, and the Active Import and/or Active Export Meter readings at the boundary are apportioned between the Suppliers. Under this approach, the Customers requiring third party access on the licence exempt distribution network will have their own MPAN and must have a HH metering system.
- 2.90. In this approach our UoS charges will be applied to each MPAN.

# 3. Schedule of charges for use of the Distribution System

- 3.1. Tables listing the charges for use of our Distribution System are published in annexes to this document.
- 3.2. These charges are also listed in a spreadsheet which is published with this statement and can be downloaded from:

http://www.northernpowergrid.com/document-library/Charges

- 3.3. Annex 1 contains the charges applied to LV and HV Designated Properties.
- 3.4. Annex 2 contains the charges applied to Designated EHV Properties and charges applied to LDNOs with Designated EHV Properties connected to their Distribution Systems.
- 3.5. Annex 3 contains details of any preserved and additional charges that are valid at this time. Preserved charges are mapped to an appropriate charge and are closed to new Customers.
- 3.6. Annex 4 contains the charges applied to LDNOs in respect of LV and HV Designated Properties connected to their Distribution Systems.

# 4. Schedule of line loss factors

# Role of line loss factors in the supply of electricity

- 4.1. Electricity entering or exiting our Distribution System is adjusted to take account of energy that is lost<sup>9</sup> as it is distributed through the network. This adjustment does not affect distribution charges but is used in energy Settlement to take metered consumption to a notional Grid Supply Point so that Suppliers' purchases take account of the energy lost on the Distribution System.
- 4.2. We are responsible for calculating the Line Loss Factors (LLFs) and providing these to Elexon. Elexon is the company that manages the BSC.
- 4.3. LLFs are used to adjust the Metering System volumes to take account of losses on the Distribution System.

# Calculation of line loss factors

- 4.4. LLFs are calculated in accordance with BSCP128 which sets out the procedures and principles with which our LLF methodology must comply. It also defines the procedure and timetable by which LLFs are reviewed and submitted.
- 4.5. LLFs are calculated for a set number of time periods during the year, using either a generic method or a site-specific method. The generic method is used for sites connected at LV or HV and the site-specific method is used for sites connected at EHV or where a request for site-specific LLFs has been agreed. Generic LLFs will be applied as a default to all new EHV sites until sufficient data is available for a site-specific calculation.

Where the usage profile for a given site contains insufficiently large consumption or generation volumes, a default calculation or default replacement shall be undertaken to enable calculation of a realistic site specific LLF. A default replacement process shall be deemed to have been undertaken if a generic methodology is used where the following applies:

- (a) A Site has multiple connections to the Total System and the primary connection is at EHV but there is a subordinate connection that is not connected at EHV, then a generic methodology MAY be used for the subordinate connection (even if a Site specific LLF is used for the Site's primary connection); and
- (b) The connection has a capacity of less than or equal to 1MVA.

<sup>&</sup>lt;sup>9</sup> Energy can be lost for technical and non-technical reasons and losses normally occur by heat dissipation through power flowing in conductors and transformers. Losses can also reduce if a customer's action reduces power flowing in the distribution network. This might happen when a customer generates electricity and the produced energy is consumed locally.

4.6. The definition of EHV used for LLF purposes differs from the definition used for defining Designated EHV Properties in the EDCM. The definition used for LLF purposes can be found in our LLF methodology, which can be found on the Elexon website<sup>10</sup>.

# Publication of line loss factors

- 4.7. The LLFs used in Settlement are published on the Elexon Portal website<sup>11</sup>. The website contains the LLFs in standard industry data formats and in a summary form. A user guide with details on registering and using the portal is also available.
- 4.8. BSCP128 sets out the timetable by which LLFs are submitted and audited. The submission and audit occurs between September and December in the year prior to the LLFs becoming effective. Only after the completion of the audit at the end of December and BSC approval are the final LLFs published.
- 4.9. As this charging statement is published a complete year before the LLFs for the charging year have been produced, Annex 5 is intentionally left blank. This statement will be reissued with Annex 5 populated once the LLFs have been calculated and audited. This should typically be more than three months prior to the statement coming into force.
- 4.10. When using the tables in Annex 5, reference should be made to the LLFC allocated to a Non-Migrated MPAN or to the DUoS Tariff ID allocated to a Migrated MPAN to find the appropriate values.

<sup>&</sup>lt;sup>10</sup> The following page has links to BSCP128 and to our LLF methodology: <u>http://www.elexon.co.uk/reference/technical-</u> operations/losses/ <sup>11</sup> The Elexon Portal can be accessed from <u>www.elexonportal.co.uk</u>

# 5. Notes for Designated EHV Properties

# EDCM nodal costs

5.1. A table is provided in the accompanying spreadsheet which shows the underlying Long Run Incremental Cost (LRIC) nodal costs used to calculate the current EDCM charges. This spreadsheet is available to download from our website:

http://www.northernpowergrid.com/document-library/Charges

5.2. These are illustrative of the modelled costs at the time that this statement was published. A new connection will result in changes to current network utilisations which will then form the basis of future prices. The charge determined in this statement will not necessarily be the charge in subsequent years because of the interaction between new and existing network connections and any other changes made to our Distribution System which may affect charges.

# Charges for new Designated EHV Properties

- 5.3. Charges for any new Designated EHV Properties calculated after publication of the current statement will be published on our website in an addendum to that statement as and when necessary. The addendum will include charge information of the type found in Annex 2, and LLFs as found in Annex 5.
- 5.4. The form of the addendum is detailed in Annex 6 of this statement.
- 5.5. The new Designated EHV Properties charges will be added to Annex 2 in the next full statement released.

# Charges for amended Designated EHV Properties

5.6. Where an existing Designated EHV Property is modified and energised in the charging year, we may revise its EDCM charges for the modified Designated EHV Property. If revised charges are appropriate, an addendum will be sent to all relevant parties and published as a revised 'Schedule of charges and other tables' spreadsheet on our website. The modified Designated EHV property charges will be added to Annex 2 in the next full statement released.

# Demand side management

- 5.7. New or existing Designated EHV Property Customers may wish to offer part of their MIC to be interruptible by us (for active network management purposes other than normal planned or unplanned outages) in order to benefit from any reduced UoS charges calculated using the EDCM.
- 5.8. Several options exist in which we may agree for some or the entire MIC to be interruptible. Under the EDCM the applicable demand capacity costs would be based on the MIC minus the capacity subject to interruption.

5.9. If you are interested in making part or all of your MIC interruptible as an integral irrevocable feature of a new connection or modification to an existing connection you should in the first instance contact our connections function:

Get Connected Northern Powergrid Riverside House Colima Avenue Sunderland SR5 3XB email: getconnected@northernpowergrid.com

You must make an express statement in your application that you have an interest in some or all of the import capacity being interruptible for active network management purposes.

5.10. If you are proactively interested in voluntarily but revocably offering to make some or all of your existing connection's MIC interruptible you should in the first instance contact our connections function at the address in paragraph 5.9

# 6. Electricity distribution rebates

6.1. We have neither given nor announced any DUoS rebates to Users in the 12 months preceding the date of publication of this version of the statement.

# 7. Accounting and administration services

- 7.1. We reserve the right to impose payment default remedies. The remedies are as set out in the DCUSA where applicable or else as detailed in the following paragraphs.
- 7.2. If any invoices that are not subject to a valid dispute remain unpaid on the due date, late payment interest (calculated at base rate plus 8%) and administration charges may be imposed.
- 7.3. Our administration charges are detailed in the following table. These charges are set at a level which is in line with the Late Payment of Commercial Debts Act:

Size of Unpaid Debt	Late Payment Fee
Up to £999.99	£40.00
£1,000 to £9,999.99	£70.00
£10,000 or more	£100.00

- 8. Charges for electrical plant provided ancillary to the grant of Use of System
  - 8.1. We have no charges applicable to this section.

# 9. Schedule of fixed adders to recover Supplier of Last Resort and Eligible Bad Debt pass-through costs

# Supplier of Last Resort

9.1. In accordance with Standard Condition 38B 'Last-Resort Supply Payment Claims' ('SLC38B') and Special Condition 6 'Pass-through expenditure' ('SpC6') of our Electricity Distribution Licence, our charges will recover the amount of payments in Regulatory Year t made in response to Last Resort Supply Payment claims.

# Eligible Bad Debt

9.2. In accordance with SpC6, our charges will recover the amount of use of system bad debt the Authority has consented to be recovered. This represents use of system bad debt our charges are recovering on behalf of Independent Distribution Network Operators (IDNOs), in accordance with Standard Licence Condition 38C 'Treatment of Valid Bad Debt Claims' ('SLC38C'), and specifically paragraph 4 of that condition.

# Tables of Fixed Adders

9.3. Tables listing the charges to recover Supplier of Last Resort and Eligible Bad Debt passthrough costs are published in Annex 7 to this document. The charges are shown for information only and are already included in the final Annex 1 charges.

# 10. Non-Final Demand Sites

### **Charges for Non-Final Demand Sites**

10.1. A Non-Final Demand Site is charged an import tariff that excludes the residual cost element of charges. If the User wishes for a property to qualify for allocation to these tariffs, then the User must submit certification declaring that the property meets the required criteria as per DCUSA.

#### Process for submitting certification

10.2. This certification should take the form as set out in Appendix 3 and be submitted to:

TCR Northern Powergrid Riverside House Colima Avenue Sunderland SR5 3XB email: tcr@northernpowergrid.com

- 10.3. We may, at our discretion, request a signed paper certificate from the User, in place of electronic. If requested, paper certification should be posted to the contact details above.
- 10.4. Users should undertake reasonable endeavours to ensure the facts attested to in the certification are true. We may request documentation evidencing these endeavours, including where appropriate, photographs of metering positions or system diagrams, following receipt of the certification.
- 10.5. If we determine that the documentation provided does not sufficiently evidence the undertaking of reasonable endeavours, does not support the facts attested to in the certification, or if no documentation is received, we may at our discretion reject the certification as invalid. If the certification is rejected as invalid, then the property will not qualify as a Non-Final Demand Site.

# Application of charges for Non-Final Demand Sites

- 10.6. A property will only be deemed to qualify as a Non-Final Demand Site, and be allocated charges as such, from the date on which we receive valid certification.
- 10.7. If a property that has previously been certified as a Non-Final Demand Site no longer satisfies the criteria as per DCUSA, then the User must inform us immediately.
- 10.8. For a property that has been previously certified as a Non-Final Demand Site, we will continue to apply the relevant no residual import tariff without the requirement for further certification, except in any one of the following circumstances:

- (a) Where we have reason to believe that the property no longer qualifies as a Non-Final Demand Site; or
- (b) Significant time has passed since the certification was submitted; or
- (c) Where there is a change to the connection characteristics i.e. capacity change.

If such circumstances occur, we may request re-certification of the site, or reject the certification as invalid at our discretion.

- 10.9. When a property no longer meets the required criteria to qualify as a Non-Final Demand Site, we will change the allocation of charges accordingly from that point.
- 10.10. Please refer to the section 'Allocation of charges' if you believe the property has been incorrectly not allocated charges as a Non-Final Demand Site.

# 11. Back-up Connections

#### **Charges for Back-up Connections**

11.1. A Back-up Connection is charged an import tariff that excludes the residual cost element of charges. If the User wishes for a MPAN/MSID to qualify for allocation to these tariffs, then the User must provide evidence necessary to satisfy the definition of Back-up Connection as per DCUSA.

#### Process for providing evidence

- 11.2. Users should undertake reasonable endeavours to ensure the facts attested to in the request are true. We may request documentation evidencing these endeavours, including where appropriate, photographs of metering positions or system diagrams.
- 11.3. If we determine that the documentation provided does not sufficiently evidence the undertaking of reasonable endeavours, does not support the facts attest to in the request, or if no documentation is received, we may at our discretion reject the evidence as invalid. If the evidence is rejected as invalid, then the property will not qualify as a Back-up Connection.

#### Application of charges for Back-up Connections

- 11.4. A MPAN/MSID will only be deemed to qualify as a Back-up Connection, and be allocated charges as such, from the first of the month following the date on which we receive valid evidence.
- 11.5. If a MPAN/MSID that has previously been appointed as a Back-up Connection no longer satisfies the criteria as per DCUSA, then the User must inform us immediately.
- 11.6. For a MPAN/MSID that has previously certified as a Back-up Connection, we will continue to apply the relevant 'no residual' import tariff without requirement for further certification, except in any one of the following circumstances:

- Where we have reason to believe that the MPAN/MSID no longer qualifies as a Back-Up Connection; or
- (b) Significant time has passed since the evidence was submitted; or
- (c) Where there is a change to the connection characteristics i.e. capacity change.

If such circumstances occur, we may request evidence to be provided again for the site, or reject the evidence as invalid at our discretion.

- 11.7. When a MPAN/MSID no longer meets the required criteria to qualify as a Back-up connection, we will change the allocation of charges accordingly from that point.
- 11.8. Please refer to the section 'Allocation of charges' if you believe the MPAN/MSID has been incorrectly not allocated charges as a Back-up Connection.

# Appendix 1 - Glossary of Terms

1.1. The following definitions, which can extend to grammatical variations and cognate expressions, are included to aid understanding:

Term	Definition
All-the-way charge	A charge that is applicable to an end user rather than an LDNO. An end user in this context is a Supplier/User who has a registered MPAN or MSID and is using the Distribution System to transport energy on behalf of a Customer.
Back-up Connection	As defined in DCUSA Schedule 32.
Balancing and Settlement Code (BSC)	The BSC contains the governance arrangements for electricity balancing and settlement in Great Britain. An overview document is available from: <u>www.elexon.co.uk/ELEXON</u> <u>Documents/trading_arrangements.pdf</u>
Balancing and Settlement Code Procedure (BSCP)	A document of that title, as established or adopted and from time to time modified by the Panel in accordance with The Code, setting out procedures to be complied with (by Parties, Party Agents, BSC Agents, BSCCo, the Panel and others) in, and other matters relating to, the implementation of The Code.
Common Distribution Charging Methodology (CDCM)	The CDCM used for calculating charges to Designated Properties as required by standard licence condition 13A of the Electricity Distribution Licence.
Connection Agreement	An agreement between an LDNO and a Customer which provides that that Customer has the right for its connected installation to be and remain directly or indirectly connected to that LDNO's Distribution System.
Central Volume Allocation (CVA)	As defined in the BSC.
Connection Type	Defines the physical connection as one of four valid types for metered supplies: 'W' Whole Current; 'L' Low Voltage (LV) Current Transformer; 'H' High Voltage (HV) Current Transformer; or 'E' Extra-High Voltage (EHV) Current Transformer. It will also include a value of 'U' for unmetered connections.

Term	Definition
	A person to whom a User proposes to supply, or for the time being supplies, electricity through an exit point, or from who, a user or any relevant exempt supplier, is entitled to recover charges, compensation or an account of profits in respect of electricity supplied through an exit point;
Customer	Or
	A person from whom a User purchases, or proposes to purchase, electricity, at an entry point (who may from time to time be supplied with electricity as a customer of that user (or another electricity supplier) through an exit point).
Designated EHV Properties	As defined in standard condition 13B of the Electricity Distribution Licence.
Designated Properties	As defined in standard condition 13A of the Electricity Distribution Licence.
Distribution Connection and Use of System Agreement (DCUSA)	The DCUSA is a multi-party contract between the licensed electricity distributors, suppliers, generators and Offshore Transmission Owners (OFTOs) of Great Britain. It is a requirement that all licensed electricity distributors and suppliers become parties to the DCUSA.

Term	Defir	DefinitionThese are unique IDs that can be used, with reference to the MPAN, to identify your LDNO. The charges for other network operators can be found on their website.		
	MPAN			
	ID	Distribution Service Area	Company	
	10	East of England	UK Power Networks	
	11	East Midlands	National Grid Electricity Distribution	
	12	London	UK Power Networks	
	13	Merseyside and North Wales	Scottish Power	
	14	Midlands	National Grid Electricity Distribution	
	15	Northern	Northern Powergrid	
	16	North Western	Electricity North West	
	17	Scottish Hydro Electric (and embedded networks in other areas)	Scottish Hydro Electric Power Distribution plc	
	18	South Scotland	Scottish Power	
	19	South East England	UK Power Networks	
Distributor IDs	20	Southern Electric (and embedded networks in other areas)	Southern Electric Power Distribution plc	
	21	South Wales	National Grid Electricity Distribution	
	22	South Western	National Grid Electricity Distribution	
	23	Yorkshire	Northern Powergrid	
	24	All	Independent Power Networks	
	25	All	ESP Electricity	
	26	All	Last Mile Electricity Ltd	
	27	All	The Electricity Network Company Ltd	
	29	All	Harlaxton Energy Networks	
	30	All	Leep Electricity Networks Ltd	
	31	All	UK Power Distribution Ltd	
	32	All	Utility Distribution Networks	
	33	All	Eclipse Power Networks Ltd	
	34	All	Murphy Power Distribution Ltd	
	35	All	Fulcrum Electricity Assets Ltd	
	36	All	Vattenfall Networks Ltd	
	37	All	Forbury Assets Limited	
	38	All	Indigo Power Limited	

Term	Definition
Distribution Network Operator (DNO)	An electricity distributor who operates one of the 14 Distribution Services Areas and in whose Electricity Distribution Licence the requirements of Section B of the standard conditions of that licence have effect.
Distribution Services Area	The area specified by the Gas and Electricity Markets Authority within which each DNO must provide specified distribution services.
	<ul> <li>The system consisting (wholly or mainly) of electric lines owned or operated by an authorised distributor that is used for the distribution of electricity from:</li> <li>Grid Supply Points or generation sets or other entry points</li> </ul>
	points to the points of delivery to:
Distribution System	<ul> <li>Customers or Users or any transmission licensee in its capacity as operator of that licensee's transmission system or the Great Britain (GB) transmission system and includes any remote transmission assets (owned by a transmission licensee within England and Wales)</li> </ul>
	that are operated by that authorised distributor and any electrical plant, electricity meters, and metering equipment owned or operated by it in connection with the distribution of electricity, but does not include any part of the GB transmission system.
DUoS Tariff ID	An identifier assigned to an SVA metering system which is used to assign the use of system charges for Migrated MPANs
EHV Distribution Charging Methodology (EDCM)	The EDCM used for calculating charges to Designated EHV Properties as required by standard licence condition 13B of the Electricity Distribution Licence.
Electricity Distribution Licence	The Electricity Distribution Licence granted or treated as granted pursuant to section 6(1) of the Electricity Act 1989.
Electricity Distributor	Any person who is authorised by an Electricity Distribution Licence to distribute electricity.
Embedded Network	An electricity Distribution System operated by an LDNO and embedded within another Distribution System.
Embedded Network report for DUoS - aggregated data	A report of data by IDNO's DUoS Tariff ID and by IDNO providing counts of MPANs and units consumed
Engineering Recommendation P2/6	A document of the Energy Networks Association, which defines planning standards for security of supply and is referred to in Standard Licence Condition 24 of the Electricity Distribution Licence.

Term	Definition
Entry Point	A boundary point at which electricity is exported onto a Distribution System from a connected installation or from another Distribution System, not forming part of the total system (boundary point and total system having the meaning given to those terms in the BSC).
Exit Point	A point of connection at which a supply of electricity may flow from the Distribution System to the Customer's installation or User's installation or the Distribution System of another person.
Extra-High Voltage (EHV)	Nominal voltages of 22kV and above.
Final Demand Site	As defined in DCUSA Schedule 32.
Gas and Electricity Markets Authority (GEMA)	As established by the Utilities Act 2000.
Grid Supply Point (GSP)	A metered connection between the National Grid Electricity Transmission (NGET) system and the licensee's Distribution System at which electricity flows to or from the Distribution System.
GSP Group	A distinct electrical system that is supplied from one or more GSPs for which total supply into the GSP group can be determined for each half hour.
High Voltage (HV)	Nominal voltages of at least 1kV and less than 22kV.
Industry Standing Data (ISD)	Industry Standing Data (ISD) is the reference data used in Settlement processes under MHHS.
Invalid Settlement Combination	A settlement combination that is not recognised as a valid combination in market domain data - see <u>https://www.elexonportal.co.uk/MDDVIEWER.</u>
kVA	Kilovolt ampere.
kVArh	Kilovolt ampere reactive hour.
kW	Kilowatt.
kWh	Kilowatt hour (equivalent to one "unit" of electricity).
LDSO report for DUoS - aggregated data	A report of data by DUoS Tariff ID and Supplier providing counts of MPANs and units consumed.
Licensed Distribution Network Operator (LDNO)	The holder of a Licence to distribute electricity in Great Britain.
Line Loss Factor (LLF)	The factor that is used in Settlement to adjust the metering system volumes to take account of losses on the distribution system.

Term	Definition
Line Loss Factor Class (LLFC)	An identifier assigned to an SVA metering system which is used to assign the LLF and use of system charges for Non- Migrated MPANs.
Load Factor	annual consumption (kWh) maximum demand (kW) × hours in year
Low Voltage (LV)	Nominal voltages below 1kV.
Market Domain Data (MDD)	MDD is a central repository of reference data used by all Users involved in Settlement. It is essential to the operation of SVA trading arrangements. More information can be found here <u>Market Domain Data - Elexon BSC</u>
Market Segment	<ul> <li>Market Segment is derived from Meter Type and Connection Type using a defined set of business rules.</li> <li>There are three Market Segments: <ul> <li>Smart and Non-Smart (including Smart Meters with Settlement Period level data available, Smart Meters with only Register Readings available, and Non- Smart Meters with Register Readings)</li> <li>Advanced (which are Advanced Metering Systems with Settlement Period level data available)</li> <li>Unmetered</li> </ul> </li> </ul>
Market-Wide HH Settlement (MHHS)	Market-wide Half-Hourly Settlement (MHHS) is a key enabler of the flexibility to support the transition to Net Zero. The MHHS Programme will contribute to a more cost-effective electricity system, encouraging more flexible use of energy and helping consumers lower their bills.
Maximum Export Capacity (MEC)	The MEC of apparent power expressed in kVA that has been agreed can flow through the entry point to the Distribution System from the Customer's installation as specified in the connection agreement.
Maximum Import Capacity (MIC)	The MIC of apparent power expressed in kVA that has been agreed can flow through the exit point from the Distribution System to the Customer's installation as specified in the connection agreement.

Term	Definition
Measurement Class	<ul> <li>A classification of Metering Systems used in the BSC which indicates how consumption is measured, i.e.:</li> <li>Measurement Class A - non-half-hourly metering equipment;</li> <li>Measurement Class B - non-half-hourly unmetered supplies;</li> <li>Measurement Class C - half-hourly metering equipment at or above 100kW premises;</li> <li>Measurement Class D - half-hourly unmetered supplies;</li> <li>Measurement Class E - half-hourly metering equipment below 100kW premises with CT metering;</li> <li>Measurement Class F - half hourly metering equipment at below 100kW premises with CT or whole current metering, and at domestic premises; and</li> <li>Measurement Class G - half hourly metering equipment at below 100kW premises with Whole current metering and not at domestic premises.</li> </ul>
Meter Timeswitch Code (MTC)	MTCs are three digit codes allowing suppliers to identify the metering installed in Customers' premises. They indicate whether the meter is single or multi-rate, pre-payment or credit, or whether it is 'related' to another meter. Further information can be found in MDD.
Metering Point	The point at which electricity that is exported to or imported from the licensee's Distribution System is measured, is deemed to be measured, or is intended to be measured and which is registered pursuant to the provisions of the REC. For the purposes of this statement, GSPs are not 'Metering Points'.
Metering Point Administration Number (MPAN)	A number relating to a Metering Point under the REC.
Metering System	Particular commissioned metering equipment installed for the purposes of measuring the quantities of exports and/or imports at the exit point or entry point.
Metering System Identifier (MSID)	MSID is a term used throughout the BSC and its subsidiary documents and has the same meaning as MPAN as used under the REC.
Migrated MPANs	Migration refers to the process by which MPANs are migrated from the Legacy arrangements to the new MHHS arrangements.
Nested Networks	This refers to a situation where there is more than one level of Embedded Network and therefore nested Distribution Systems between LDNOs (e.g. host DNO→primary nested LDNO→ secondary nested LDNO→customer).

Term	Definition
Non-Final Demand (NFD) Site	As defined in DCUSA Schedule 32.
Non-Migrated MPANs	This refers to the status when an MPAN is on the legacy arrangements and before migrating under MHHS.
Ofgem	Office of Gas and Electricity Markets - Ofgem is governed by GEMA and is responsible for the regulation of the distribution companies.
Profile Class (PC)	A categorisation applied to NHH MPANs and used in Settlement to group customers with similar consumption patterns to enable the calculation of consumption profiles.
Retail Energy Code (REC)	A code that consolidates the switching arrangements historically set out in the Master Registration Agreement (MRA) and the Supply Point Administration Agreement (SPAA) (for gas) into on dual-fuel code. Provides a governance mechanism to manage the processes established between electricity suppliers and distribution companies to enable electricity suppliers to transfer customers. It includes terms for the provision of Metering Point Administration Services (MPAS) Registrations.
Settlement	The determination and settlement of amounts payable in respect of charges (including reconciling charges) in accordance with the BSC.
Settlement Class (SC)	The combination of Profile Class, Line Loss Factor Class, Time Pattern Regime and Standard Settlement Configuration, by Supplier within a GSP group and used for Settlement.
Standard Settlement Configuration (SSC)	A standard metering configuration relating to a specific combination of Time Pattern Regimes.
Supercustomer	The method of billing Users for use of system on an aggregated basis, grouping together consumption and standing charges for all similar NHH metered Customers or aggregated HH metered Customers. Also referred to as Aggregate billing.
Supercustomer DUoS Report	A report of profiled data by Settlement Class providing counts of MPANs and units consumed.
Supplier	An organisation with a supply licence for electricity supplied to and/or exported from a metering point.
Supplier Volume Allocation (SVA)	As defined in the BSC.
Time Pattern Regime (TPR)	The pattern of switching behaviour through time that one or more meter registers follow.

Term	Definition
Unmetered Supplies	Exit points deemed to be suitable as unmetered supplies as permitted in the Electricity (Unmetered Supply) Regulations 2001 and where operated in accordance with BSC procedure 520.
Use of System Charges	Charges which are applicable to those parties which use the Distribution Network.
User	Someone that has a use of system agreement with the DNO e.g. a supplier, generator or other LDNO.

### Appendix 2 - Guidance notes<sup>12</sup>

### Background

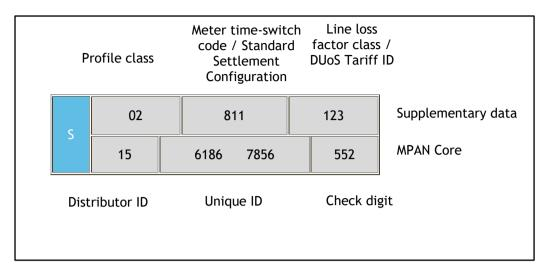
- 1.1. The electricity bill from your Supplier contains an element of charge to cover electricity distribution costs. This distribution charge covers the cost of operating and maintaining a safe and reliable Distribution System that forms the 'wires' that transport electricity between the national transmission system and end users such as homes and businesses. Our Distribution System includes overhead lines, underground cables, as well as substations and transformers.
- 1.2. In most cases, your Supplier is invoiced for the distribution charge and this is normally part of your total bill. In some cases, for example business users, the Supplier may pass through the distribution charge as an identifiable line item on the electricity bill.
- 1.3. Where electricity is generated at a premises your Supplier may receive a credit for energy that is exported on to the Distribution System. These credits are intended to reflect that the exported generation may reduce the need for traditional demand led reinforcement of the Distribution System.
- 1.4. Understanding your distribution charges could help you reduce your costs and increase your credits. This is achieved by understanding the components of the charge to help you identify whether there may be opportunities to change the way you use the Distribution System.

### Meter point administration

- 1.5. We are responsible for managing the electricity supply points that are connected to our Distribution System. Typically every supply point is identified by a Meter Point Administration Number (MPAN). A few supply points may have more than one MPAN depending on the metering configuration (e.g. a school which may have an MPAN for the main supply and an MPAN for catering).
- 1.6. The full MPAN is a 21 digit number, preceded by an 'S' and includes supplementary data. The MPAN applicable to a supply point is found on the electricity bill from your Supplier. This number enables you to establish who your electricity distributor is, details of the characteristics of the supply and importantly the distribution charges that are applicable to your premises.
- 1.7. The 21-digit number is normally presented in two sections as shown in the following diagram. The top section is supplementary data which gives information about the characteristics of supply, while the bottom 'core' is the unique identifier.

<sup>&</sup>lt;sup>12</sup> These guidance notes are provided for additional information and do not form part of the application of charges.

### Full MPAN diagram example



- 1.8. Generally, you will only need to know the Distributor ID and LLFC/DUoS Tariff ID to identify the distribution charges for your premises. However, there are some premises where charges are specific to that site. In these instances the charges are identified by the MPAN core. The Distributor ID for Northern Powergrid (Northeast) is 15. Other Distributor IDs can be referenced in the glossary.
- 1.9. Additionally it can be useful to understand the profile class provided in the supplementary data. The profile class will be a number between 00 and 08. The following list provides details of the allocation of profile classes to types of customers:
  - (a) '01' Domestic customers with unrestricted supply
  - (b) '02' Domestic customers with restricted load, for example off-peak heating
  - (c) '03' Non-domestic customers with unrestricted supply
  - (d) '04' Non-domestic customers with restricted load, for example off-peak heating
  - (e) '05' Non-domestic maximum demand customers with a Load Factor of less than 20%
  - (f) '06' Non-domestic maximum demand customers with a Load Factor between 20% and 30%
  - (g) '07' Non-domestic maximum demand customers with a Load Factor between 30% and 40%
  - (h) '08' Non-domestic maximum demand customers with a Load Factor over 40% or non-half-hourly metered generation customers
  - (i) '00' Half-hourly metered demand and generation customers (including all Migrated MPANs)
- 1.10. Unmetered Supplies will be allocated to profile class 01, 08 or 00 depending on the type of load or the measurement method of the load.

1.11. The allocation of the profile class will affect your charges for Non-Migrated MPANs. If you feel that you have been allocated the wrong profile class, please contact your Supplier as they are responsible for this.

### Your charges

- 1.12. All distribution charges that relate to our Distributor ID 15 are provided in this statement.
- 1.13. You can identify your charges by referencing your LLFC/DUoS Tariff ID, from Annex 1. If the MPAN is for a Designated EHV Property then the charges will be found in Annex 2. In a few instances, the charges may be contained in Annex 3 or Annex 6. When identifying charges in Annex 2, please note that some LLFC/DUoS Tariff IDs have more than one charge. In this instance you will need to select the correct charge by cross referencing with the MPAN core provided in the table.
- 1.14. Once you have identified which charge structure applies to your MPAN then you will be able to calculate an estimate of your distribution charge using the calculator provided in the spreadsheet 'Schedule of charges and other tables' found in the sheet called 'Charge Calculator'. This spreadsheet can be downloaded from our website <a href="http://www.northernpowergrid.com/document-library/Charges">http://www.northernpowergrid.com/document-library/Charges</a>.

### Reducing your charges

- 1.15. The most effective way to reduce your energy charges is to reduce your consumption by switching off or using more energy efficient appliances. However, there are also other potential opportunities to reduce your distribution charges; for example, it may be beneficial to shift demand or generation to a better time period. Demand use is likely to be cheaper outside the peak periods and generation credits more beneficial during peak periods, although the ability to directly benefit will be linked to the structure of your supply charges.
- 1.16. The calculator mentioned above provides the opportunity to establish a forecast of the change in distribution charges that could be achieved if you are able to change any of the consumption related inputs.

### Reactive power and reactive power charges

- 1.17. Reactive power is a separately charged component of connections that are half-hourly metered. Reactive power charges are generally avoidable if 'best practice' design of the properties' electrical installation has been provided in order to maintain a power factor between 0.95 and unity at the Metering Point.
- 1.18. Reactive Power (kVAr) is the difference between working power (active power measured in kW) and total power consumed (apparent power measured in kVA).

Essentially it is a measure of how efficiently electrical power is transported through an electrical installation or a Distribution System.

- 1.19. Power flowing with a power factor of unity results in the most efficient loading of the Distribution System. Power flowing with a power factor of less than 0.95 results in much higher losses in the Distribution System, a need to potentially provide higher capacity electrical equipment and consequently a higher bill for you the consumer. A comparatively small improvement in power factor can bring about a significant reduction in losses since losses are proportional to the square of the current.
- 1.20. Different types of electrical equipment require some 'reactive power' in addition to 'active power' in order to work effectively. Electric motors, transformers and fluorescent lighting, for example, may produce poor power factors due to the nature of their inductive load. However, if good design practice is applied then the poor power factor of appliances can be corrected as near as possible to source. Alternatively, poor power factor can be corrected centrally near to the meter.
- 1.21. There are many advantages that can be achieved by correcting poor power factor. These include: reduced energy bills through lower reactive charges, lower capacity charges and reduced power consumption and reduced voltage drop in long cable runs.

### Site-specific EDCM charges

- 1.22. A site classified as a Designated EHV Property is subject to a locational-based charging methodology (referred to as EDCM) for higher voltage network users. Distributors use one of two approved approaches: Long Run Incremental Cost (LRIC) or Forward Cost Pricing (FCP); we use the LRIC methodology. The EDCM will apply to Customers connected at EHV or connected at HV and metered at a HV substation.
- 1.23. EDCM charges and credits are site-specific, reflecting the degree to which the local and higher voltage networks have the capacity to serve more demand or generation without the need to upgrade the electricity infrastructure. The charges also reflect the networks specifically used to deliver the electricity to the site as well as the usage at the site. Generators with non-intermittent output and deemed to be providing beneficial support to our networks may qualify to receive credit.
- 1.24. The charges under the EDCM comprise of the following individual components:

a) **Fixed charge (pence/MPAN/day)** - This charge recovers operational costs associated with those connection assets that are provided for the 'sole' use of the customer and a residual amount to ensure recovery of our regulated allowed revenue.

b) **Capacity charge (pence/kVA/day)** - This charge comprises the relevant LRIC component, the National Grid Electricity Transmission cost and other regulated costs.

Capacity charges are levied on the MIC, MEC, and any exceeded capacity. You may wish to review your MIC or MEC periodically to ensure it remains appropriate for your needs as you may be paying for more capacity than you require. If you wish to make changes contact us via the details in section 1.

The LRIC cost is locational and reflects our assessment of future network reinforcement necessary at the voltage of connection (local) and beyond at all higher voltages (remote) relevant to the customer's connection. This results in the allocation of higher costs in more capacity congested parts of the network, reflecting the greater likelihood of future reinforcement in these areas, and the allocation of lower costs in less congested parts of the network. The local LRIC cost is included in the capacity charge.

Our regulated costs include direct and indirect operational costs. The capacity charge recovers these costs using the customer usage profile and the relevant assets being used to transport electricity between the source substation and customer's Metering Point.

c) **Super-red unit charge (pence/kWh**) - This charge recovers the remote LRIC component. The charge is positive for import and negative for export which means you can either reduce your charges by minimising consumption or increasing export at those times. The charge is applied to consumption during the Super-red time period as detailed in Annex 2.

- 1.25. Future charge rates may be affected by consumption during the Super-red period. Therefore reducing consumption in the Super-red time period may be beneficial.
- 1.26. **Reactive Power** The EDCM does not include a separate charge component for any reactive power flows (kVAr) for either demand or generation. However, the EDCM charges do reflect the effect on the network of the customer's power factor, for example unit charges can increase if your site power factor is poor (lower than 0.95). Improving your site's power factor will also reduce the maximum demand (kVA) for the same power consumed in kW thus providing scope to reduce your agreed capacity requirements.

## Appendix 3 - Non-Final Demand Site Certificate

A certificate set out in the form of the example shown below should be submitted to confirm that a site qualifies as a Non-Final Demand Site.

Non-Final Demand Site Certificate of C	Compliance								
<ul> <li>This is to certify that the Metering System listed below qualifies as compliant with the criteria of a Non-Final Demand Site for the purposes of Use of System charges, and that:</li> <li>The property is a Single Site at which either or both Electricity Storage and/or Electricity Generation occurs (whether the facility(ies) at the site are operating or being commissioned, repaired or decommissioned) and that:</li> <li>(a) the property has an export MPAN and an import MPAN with associated metering equipment which only measures export for Electricity Storage and/or Electricity Generation and import for or directly relating to Electricity Storage and/or Electricity generation (and not export from another source and/or import for another activity); and <ol> <li>i) if registered in an MPAS Registration System, is subject to certification from a Supplier Party that the site meets the criteria in paragraph (a) above, which certificate has been provided to the DNO/IDNO Party; or</li> <li>ii) if registered in CMRS, is subject to certification from the Customer (or its CVA Registrant) that the site meets the criteria in paragraph (a) above, which certificate has been provided by the DNO/IDNO Party.</li> </ol> </li> </ul>									
Metering System Site Address:									
Qualifying Import MPAN/MSID(s)	Qualifying Export MPAN/MSID(s)								
I declare that I understand the qualification rea System meets the criteria of a Non-Final Demar	quirements and certify that the above Metering nd Site.								
Authorised signatory:									
Name and designation:									
On behalf of company:									
Date:									

## Annex 1 - Schedule of Charges for use of the Distribution System by LV and HV Designated Properties

Annex 1 - Schedule (	of charges for use		ibution Sys		v and nv Designa	leu
	Northern Po	wergrid (Northeast	) Plc - Effective	from 1 April 2	2026 - Final LV and HV cha	rges
Time Band	ds for LV and HV Designat	ed Properties			Time Ba	ands fo
Time periods	Red Time Band	Amber Time Band	Green Time Band			E
Monday to Friday (Including Bank Holidays) All Year	16:00 to 19:30	08:00 to 16:00 19:30 to 22:00	00:00 to 08:00 22:00 to 24:00		Monday to Friday (Including Bank Holidays) November to February Inclusive	
Saturday and Sunday All Year			00:00 to 24:00		Monday to Friday (Including Bank Holidays) April to October Inclusive and Marc	h
Notes	All the above times ar	e in UK Clock time			Saturday and Sunday All year	

Time Bands	for Unmetered	d Properties								
	Black Time Band	Yellow Time Band	Green Time Band							
Monday to Friday (Including Bank Holidays) November to February Inclusive	16:00 to 19:30	08:00 to 16:00 19:30 to 22:00	00:00 to 08:00 22:00 to 24:00							
Monday to Friday (Including Bank Holidays) April to October Inclusive and March		08:00 to 22:00	00:00 to 08:00 22:00 to 24:00							
Saturday and Sunday All year			00:00 to 24:00							
Notes	All the above times are in UK Clock time									

Tariff name	Open LLFCs	PCs	Red/black unit charge p/kWh	Amber/yellow unit charge p/kWh	Green unit charge p/kWh	Fixed charge p/MPAN/day	Capacity charge p/kVA/day	Exceeded capacity charge p/kVA/day	Reactive power charge p/kVArh	Closed LLFCs
Domestic Aggregated or CT with Residual	1A, 1AH, 1, 2, 249	0, 1, 2	11.239	1.702	0.240	17.97				998, 999
Domestic Aggregated (Related MPAN)	3A, 12	2	11.239	1.702	0.240					
Non-Domestic Aggregated or CT No Residual	2Z, 2ZH	0, 3, 4, 5-8	12.823	1.942	0.273	14.71				
Non-Domestic Aggregated or CT Band 1	2A, 2AH	0, 3, 4, 5-8	12.823	1.942	0.273	16.73				
Non-Domestic Aggregated or CT Band 2	2B, 2BH	0, 3, 4, 5-8	12.823	1.942	0.273	20.21				
Non-Domestic Aggregated or CT Band 3	2C, 2CH	0, 3, 4, 5-8	12,823	1.942	0.273	26.54				
Non-Domestic Aggregated or CT Band 4	2D, 2DH	0, 3, 4, 5-8	12.823	1.942	0.273	46.58				
Non-Domestic Aggregated (related MPAN)	4A	4	12.823	1.942	0.273					
LV Site Specific No Residual	5Z	0	8.522	1.255	0.179	15.25	5.48	5.48	0.163	
LV Site Specific Band 1	5A	0	8.522	1.255	0.179	68.39	5.48	5.48	0.163	
LV Site Specific Band 2	5B	0	8.522	1.255	0.179	129.89	5.48	5.48	0.163	
LV Site Specific Band 3	5C	0	8.522	1.255	0.179	194.74	5.48	5.48	0.163	
LV Site Specific Band 4	5D	0	8.522	1.255	0.179	482.86	5.48	5.48	0.163	
LV Sub Site Specific No Residual	6Z	0	4.634	0.626	0.093	15.25	5.15	5.15	0.087	
LV Sub Site Specific Band 1	6A	0	4.634	0.626	0.093	68.39	5.15	5,15	0.087	
LV Sub Site Specific Band 2	6B	0	4.634	0.626	0.093	129.89	5.15	5,15	0.087	
LV Sub Site Specific Band 3	6C	0	4.634	0.626	0.093	194,74	5.15	5.15	0.087	
LV Sub Site Specific Band 4	6D	0	4.634	0.626	0.093	482.86	5.15	5.15	0.087	
HV Site Specific No Residual	7Z	0	3,403	0.427	0.066	316.66	5.60	5.60	0.063	
HV Site Specific Band 1	7A	0	3.403	0.427	0.066	681.69	5.60	5.60	0.063	
HV Site Specific Band 2	7B	0	3.403	0.427	0.066	1316.40	5.60	5.60	0.063	
HV Site Specific Band 3	7C	0	3,403	0.427	0.066	2103.42	5.60	5.60	0.063	
HV Site Specific Band 4	7D	0	3,403	0.427	0.066	5182,22	5.60	5.60	0.063	
Unmetered Supplies	8A	0, 1, 8	33,484	1,813	0.498					
LV Generation Aggregated	774	0	(7.736)	(1.171)	(0.165)					
LV Sub Generation Aggregated	776	0	(6.518)	(0.972)	(0.138)					
LV Generation Site Specific	794, 792	0	(7.736)	(1.171)	(0.165)				0.130	
LV Generation Site Specific no RP charge	392, 394	0	(7.736)	(1.171)	(0.165)					
LV Sub Generation Site Specific	793, 795	0	(6.518)	(0.972)	(0.138)				0.122	
LV Sub Generation Site Specific no RP charge	393, 395	0	(6.518)	(0.972)	(0.138)					
HV Generation Site Specific	796, 798	0	(3.884)	(0.525)	(0.078)	70.64			0.108	
HV Generation Site Specific no RP charge	396, 398	0	(3.884)	(0.525)	(0.078)	70.64				

Northern Powergrid (Northeast) Plc - Effective from 1 April 2026 - Final Designated EHV charges

Time Periods for Designated EHV Properties										
Time periods	Super Red Time Band									
Monday to Friday (Including Bank Holidays) November to February Inclusive	1600 - 1930									
Notes	All the above times are in UK Clock time									

Import Unique Identifier	LLFC	Import MPANs/MSIDs	Export Unique Identifier	LLFC	Export MPANs/MSIDs	Name	Residual Charging Band	Import Super Red unit charge (p/kWh)	Import fixed charge (p/day)	Import capacity charge (p/kVA/day)	Import exceeded capacity charge (p/kVA/day)	Export Super Red unit charge (p/kWh)	Export fixed charge (p/day)	Export capacity charge (p/kVA/day)	Export exceeded capacity charge (p/kVA/day)
	603	1592001051182				EHV Site Specific (LLFC 603)	4		80,677.35	1.12	1.12				
	604	MSID_7299		727	MSID_7300	EHV Site Specific (LLFC 604 & 727)	3		19,480.97	0.47	0.47		1,454.93	0.05	0.05
	605	1580001794631 1592001092676				EHV Site Specific (LLFC 605)	3	0.038	23,791.98	0.89	0.89				
	606	1592001092719				EHV Site Specific (LLFC 606)	3	0.268	27,299.43	0.81	0.81				
	607	1592001092728				EHV Site Specific (LLFC 607)	3	0.540	27,299.43	0.93	0.93				
	608	1592001092737				EHV Site Specific (LLFC 608)	3		27,299.43	0.94	0.94				
	609	1592001046085				EHV Site Specific (LLFC 609)	3		20,255.23	1.12	1.12				
	570	1592001111628		811	1574000332667	EHV Site Specific (LLFC 570 & 811)	3		22,048.76	2.50	2.50	( 0.457)	926.53	0.05	0.05
	612	1592001073112		704	1594001073116	EHV Site Specific (LLFC 612 & 704)	0	0.051	61.44	0.45	0.45	( 0.066)	614.36	0.05	0.05
	614	1592001055257		709	1594001055250	EHV Site Specific (LLFC 614 & 709)	4		79,284.08	0.98	0.98		973.48	0.05	0.05
	617	1592001110572				EHV Site Specific (LLFC 617)	2		19,115.75	0.96	0.96				
	618	1592001094308				EHV Site Specific (LLFC 618)	4	0.413	75,132.79	2.68	2.68				
	619	1570000150382		710	159400000038	EHV Site Specific (LLFC 619 & 710)	1	0.018	2,738.62	0.71	0.71	( 0.465)	1,714.74	0.05	0.05
	620	1592001007476				EHV Site Specific (LLFC 620)	2		7,023.56	1.40	1.40				
	621	1592001007494				EHV Site Specific (LLFC 621)	1	0.140	2,790.93	0.57	0.57				
	622	1592001036574		711	1594001036578	EHV Site Specific (LLFC 622 & 711)	3	0.097	20,238.26	1.25	1.25	( 0.324)	415.02	0.05	0.05
	624	1592001063540		804	1574000324772	EHV Site Specific (LLFC 624 & 804)	4	0.003	75,406.41	1.35	1.35		1,071.35	0.05	0.05
	625	1592001006890		748	1594001006893	EHV Site Specific (LLFC 625 & 748)	3		19,476.38	1.54	1.54	( 0.083)	31.66	0.05	0.05
	627	1570000199077		729		EHV Site Specific (LLFC 627 & 729)	4		73,267.96	0.90	0.90				
	626	1592001005637				EHV Site Specific (LLFC 626)	2	0.374	8,572.89	1.36	1.36				
	628	1592001111405				EHV Site Specific (LLFC 628)	1	0.645	3,311.49	2.70	2.70				
	631	1592001110216				EHV Site Specific (LLFC 631)	3		19,508.04	1.42	1.42				
	632	1592001007467				EHV Site Specific (LLFC 632)	2	0.076	5,589.96	1.71	1.71				
	633	1580001273940 1580001273950				EHV Site Specific (LLFC 633)	3	0.020	19,668.65	1.50	1.50				
	637	1592001141543		728	1594001141547	EHV Site Specific (LLFC 637 & 728)	3	0.042	21,998.54	0.56	0.56	( 0.041)	1,726.88	0.05	0.05
	680	1580000675845		759	1574000275033	EHV Site Specific (LLFC 680 & 759)	0	0.018	3.01	0.42	0.42		127.20	0.05	0.05
	681	1580000872387		760	1574000283735	EHV Site Specific (LLFC 681 & 760)	1	0.149	2,766.68	0.51	0.51		3,022.95	0.05	0.05
	544	MSID_7447		761	MSID_7448	EHV Site Specific (LLFC 544 & 761)	0		22.29	0.46	0.46		743.07	0.05	0.05
	682	1580000909309		762	1574000285644	EHV Site Specific (LLFC 682 & 762)	1	0.051	3,043.93	1.66	1.66	( 0.066)	1,924.50	0.05	0.05
	691	1592101007746				EHV Site Specific (LLFC 691)	1	0.043	2,741.02	1.97	1.97		,		
	683	1570000166434		763	159400000029	EHV Site Specific (LLFC 683 & 763)	0		11.74	0.42	0.42		777.92	0.05	0.05
	692	1580000867554 1580000911799				EHV Site Specific (LLFC 692)	2	1.385	5,429.35	1.58	1.58				
	693	1592001074941				EHV Site Specific (LLFC 693)	3	0.211	19,458.13	1.54	1.54				
	694	1570000190631				EHV Site Specific (LLFC 694)	1	0.507	2,790.93	2.43	2.43				
	695	1580000918163 1580000918172				EHV Site Specific (LLFC 695)	3	0.001	19,508.04	0.88	0.88				
	684	1580001085400		764	1574000298500	EHV Site Specific (LLFC 684 & 764)	1	0.002	3,085.17	0.50	0.50	( 0.046)	2,627.38	0.05	0.05
	685	1580001132432		765		EHV Site Specific (LLFC 685 & 765)	0		21.35	0.37	0.37		584.91	0.05	0.05

Annex 2 - Schedule of Charges for use of the Distribution System by Designated EHV Properties (including LDNOs with Designated EHV Properties/end-users).

Import Unique Identifier	LLFC	Import MPANs/MSIDs	Export Unique Identifier	LLFC	Export MPANs/MSIDs	Name	Residual Charging Band	Import Super Red unit charge (p/kWh)	Import fixed charge (p/day)	Import capacity charge (p/kVA/day)	Import exceeded capacity charge (p/kVA/day)	Export Super Red unit charge (p/kWh)	Export fixed charge (p/day)	Export capacity charge (p/kVA/day)	Export exceeded capacity charge (p/kVA/day)
	686	1580001150566 1580001150575		766	1574000303940 1574000303959	EHV Site Specific (LLFC 686 & 766)	0		228.19	0.36	0.36		14,165.60	0.05	0.05
	687	TBC				EHV Site Specific (LLFC 687)	3		19,663.40	1.20	1.20				
	688	1580001208659		767	1574000309384	EHV Site Specific (LLFC 688 & 767)	0		5.44	0.56	0.56		620.44	0.05	0.05
	689	1580001208668		768	1574000309375	EHV Site Specific (LLFC 689 & 768)	0		61.15	0.41	0.41		2,639.05	0.05	0.05
	690	1580001174414		782		EHV Site Specific (LLFC 690 & 782)	0	0.161	27.42	2.04	2.04		987.05	0.05	0.05
	540	1580001190763		783		EHV Site Specific (LLFC 540 & 783)	0		268.78	0.53	0.53	( 0.009)	255.35	0.05	0.05
	541	1580001197945		784		EHV Site Specific (LLFC 541 & 784)	0	0.051	144.36	0.57	0.57	( 0.066)	2,132.97	0.05	0.05
	542	1580001278406		785	1574000315040	EHV Site Specific (LLFC 542 & 785)	3		19,630.63	0.38	0.38		411.46	0.05	0.05
	543	1580001278415				EHV Site Specific (LLFC 543)	1		5,411.47	0.41	0.41				
	545	1580001417656				EHV Site Specific (LLFC 545)	2		23,834.99	0.65	0.65				
	547	1580001440530		787	1574000324470	EHV Site Specific (LLFC 547 & 787)	0		12.84	0.86	0.86		886.53	0.05	0.05
	548	1580001440520		788	1574000324461	EHV Site Specific (LLFC 548 & 788)	0		50.10	0.87	0.87		4,336.16	0.05	0.05
	549	1570000360027 1580001487955		789	1574000327286 1574300360030	EHV Site Specific (LLFC 549 & 789)	0		4,788.96	0.42	0.42		13,339.00	0.05	0.05
	560	MSID_7331		806	MSID_7333	EHV Site Specific (LLFC 560 & 806)	0		6.53	0.46	0.46		1,371.43	0.05	0.05
	561	1580001519739		807	1574000328420	EHV Site Specific (LLFC 561 & 807)	2		6,158.44	0.37	0.37		10,688.54	0.05	0.05
	563	1580001448895		802	1574000324790	EHV Site Specific (LLFC 563 & 802)	0	0.492	1.36	1.44	1.44		128.85	0.05	0.05
	562	1580001448900		769		EHV Site Specific (LLFC 562 & 769)	0	0.492	1.36	1.37	1.37		128.85	0.05	0.05
	564	MSID_7353		803	MSID_7354	EHV Site Specific (LLFC 564 & 803)	0		228.34	0.41	0.41		228.35	0.05	0.05
	565	1580001498380		805	1574000327505	EHV Site Specific (LLFC 565 & 805)	2	0.011	5,462.56	0.40	0.40	( 0.013)	520.93	0.05	0.05
	567	1580001531639		809	1574000328810	EHV Site Specific (LLFC 567 & 809)	1	0.170	2,698.23	0.59	0.59		623.46	0.05	0.05
	566	1580001511800		808	1574000328094	EHV Site Specific (LLFC 566 & 808)	2		5,800.58	0.53	0.53	( 0.004)	1,891.74	0.05	0.05
	696	1592007351503				EHV Site Specific (LLFC 696)	1	0.371	2,741.02	2.10	2.10				
	568	1580001589053				EHV Site Specific (LLFC 568)	2	0.055	5,753.04	0.70	0.70				
	569	1580001659366		810	1574000332338	EHV Site Specific (LLFC 569 & 810)	0	0.010	332.21	0.57	0.57	( 0.010)	897.52	0.05	0.05
	571	1580001713590 1580001713605		812	1574200335241 1574200335250	EHV Site Specific (LLFC 571 & 812)	0		18.46	0.55	0.55		615.42	0.05	0.05
	572	TBC		813		EHV Site Specific (LLFC 572 & 813)	0	0.601	1.35	0.92	0.92		128.86	0.05	0.05
	573	1580001742299		814		EHV Site Specific (LLFC 573 & 814)	0		7.83	0.56	0.56		415.67	0.05	0.05
	574	1580001761566		815	1574200341272	EHV Site Specific (LLFC 574 & 815)	2	0.030	6,871.26	0.77	0.77		1,005.52	0.05	0.05
	575	1580001812245				EHV Site Specific (LLFC 575)	3		21,476.87	1.27	1.27				
	576	1580001818734		816		EHV Site Specific (LLFC 576 & 816)	0		715.33	1.35	1.35		715.68	0.05	0.05
	577	1580001831860		817		EHV Site Specific (LLFC 577 & 817)	0	0.373	0.41	1.94	1.94		129.81	0.05	0.05
	578	1580001831994		818		EHV Site Specific (LLFC 578 & 818)	0		254.07	1.31	1.31		254.19	0.05	0.05
	579	1580001832710		819		EHV Site Specific (LLFC 579 & 819)	0	0.011	63.44	1.48	1.48	( 0.013)	66.78	0.05	0.05
	900	1580001846217		820	1574200497722	EHV Site Specific (LLFC 900 & 820)	0	0.171	0.62	1.98	1.98		149.80	0.05	0.05
	901	1580001857167 1580001857176				EHV Site Specific (LLFC 901)	4		73,882.20	1.41	1.41				

## Annex 2a - Schedule of Import Charges for use of the Distribution System by Designated EHV Properties (including LDNOs with Designated EHV Properties/end-users).

Northern Powergrid (Northeast) Plc - Effective from 1 April 2026 - Final Designated EHV import charges

Import Unique Identifier	LLFC	Import MPANs/MSIDs	Name	Import Super Red unit charge (p/kWh)	Import fixed charge (p/day)	Import capacity charge (p/kVA/day)	Import exceeded capacity charge (p/kVA/day)
	603	1592001051182	EHV Site Specific (LLFC 603)	(p/к///)	80,677.35	1.12	1.12
	604	MSID_7299	EHV Site Specific (LLFC 604 & 727)		19,480.97	0.47	0.47
	605	1580001794631	EHV Site Specific (LLFC 605)	0.038	23,791.98	0.89	0.89
		1592001092676	, ,				
	606 607		EHV Site Specific (LLFC 606) EHV Site Specific (LLFC 607)	0.268	27,299.43	0.81	0.81 0.93
	608		EHV Site Specific (LLFC 608)	0.510	27,299.43	0.94	0.94
	609		EHV Site Specific (LLFC 609)		20,255.23	1.12	1.12
	570		EHV Site Specific (LLFC 570 & 811)	0.054	22,048.76	2.50	2.50
	612 614	1592001073112 1592001055257	EHV Site Specific (LLFC 612 & 704) EHV Site Specific (LLFC 614 & 709)	0.051	61.44 79,284.08	0.45	0.45
	617		EHV Site Specific (LLFC 617)		19,115.75	0.96	0.96
	618		EHV Site Specific (LLFC 618)	0.413	75,132.79	2.68	2.68
	619	1570000150382	EHV Site Specific (LLFC 619 & 710)	0.018	2,738.62	0.71	0.71
	620 621	1592001007476 1592001007494	EHV Site Specific (LLFC 620) EHV Site Specific (LLFC 621)	0.140	7,023.56	1.40 0.57	1.40 0.57
	622	1592001036574	EHV Site Specific (LLFC 622 & 711)	0.097	20,238.26	1.25	1.25
	624	1592001063540	EHV Site Specific (LLFC 624 & 804)	0.003	75,406.41	1.35	1.35
	625		EHV Site Specific (LLFC 625 & 748)		19,476.38	1.54	1.54
	627 626	1570000199077 1592001005637	EHV Site Specific (LLFC 627 & 729) EHV Site Specific (LLFC 626)	0.374	73,267.96 8,572.89	0.90	0.90
	628		EHV Site Specific (LLFC 628)	0.645	3,311.49	2.70	2.70
	631	1592001110216	EHV Site Specific (LLFC 631)		19,508.04	1.42	1.42
	632	1592001007467	EHV Site Specific (LLFC 632)	0.076	5,589.96	1.71	1.71
	633	1580001273940 1580001273950	EHV Site Specific (LLFC 633)	0.020	19,668.65	1.50	1.50
	637	1592001141543	EHV Site Specific (LLFC 637 & 728)	0.042	21,998.54	0.56	0.56
	680	1580000675845	EHV Site Specific (LLFC 680 & 759)	0.018	3.01	0.42	0.42
	681	1580000872387	EHV Site Specific (LLFC 681 & 760)	0.149	2,766.68	0.51	0.51
	544	MSID_7447	EHV Site Specific (LLFC 544 & 761)	0.054	22.29	0.46	0.46
	682 691	1580000909309 1592101007746	EHV Site Specific (LLFC 682 & 762) EHV Site Specific (LLFC 691)	0.051 0.043	3,043.93	1.66 1.97	1.66 1.97
	683	1570000166434	EHV Site Specific (LLFC 683 & 763)	0.045	11.74	0.42	0.42
	692	1580000867554 1580000911799	EHV Site Specific (LLFC 692)	1.385	5,429.35	1.58	1.58
	693	1592001074941	EHV Site Specific (LLFC 693)	0.211	19,458.13	1.54	1.54
	694	1570000190631	EHV Site Specific (LLFC 694)	0.507	2,790.93	2.43	2.43
	695	1580000918163 1580000918172	EHV Site Specific (LLFC 695)	0.001	19,508.04	0.88	0.88
	684 685	1580001085400 1580001132432	EHV Site Specific (LLFC 684 & 764) EHV Site Specific (LLFC 685 & 765)	0.002	3,085.17 21.35	0.50	0.50
	686	1580001150566 1580001150575	EHV Site Specific (LLFC 686 & 766)		228.19	0.36	0.36
	687	TBC	EHV Site Specific (LLFC 687)		19,663.40	1.20	1.20
	688		EHV Site Specific (LLFC 688 & 767)		5.44	0.56	0.56
	689		EHV Site Specific (LLFC 689 & 768)		61.15	0.41	0.41
	690 E 40		EHV Site Specific (LLFC 690 & 782)	0.161	27.42	2.04	2.04
	540 541		EHV Site Specific (LLFC 540 & 783) EHV Site Specific (LLFC 541 & 784)	0.051	268.78 144.36	0.53 0.57	0.53
	542	1580001278406	EHV Site Specific (LLFC 542 & 785)		19,630.63	0.38	0.38
	543		EHV Site Specific (LLFC 543)		5,411.47	0.41	0.41
	545 547	1580001417656 1580001440530	EHV Site Specific (LLFC 545) EHV Site Specific (LLFC 547 & 787)		23,834.99 12.84	0.65	0.65
	547	1580001440530	EHV Site Specific (LLFC 547 & 787) EHV Site Specific (LLFC 548 & 788)		50.10	0.86	0.86
	549	1570000360027 1580001487955	EHV Site Specific (LLFC 549 & 789)		4,788.96	0.42	0.42
	560	MSID_7331	EHV Site Specific (LLFC 560 & 806)		6.53	0.46	0.46
	561	1580001519739	EHV Site Specific (LLFC 561 & 807)		6,158.44	0.37	0.37
	563	1580001448895	EHV Site Specific (LLFC 563 & 802)	0.492	1.36	1.44	1.44
	562 564	1580001448900 MSID_7353	EHV Site Specific (LLFC 562 & 769) EHV Site Specific (LLFC 564 & 803)	0.492	1.36 228.34	1.37 0.41	1.37 0.41
	565	1580001498380	EHV Site Specific (LLFC 565 & 805)	0.011	5,462.56	0.40	0.40
	567	1580001531639	EHV Site Specific (LLFC 567 & 809)	0.170	2,698.23	0.59	0.59
	566		EHV Site Specific (LLFC 566 & 808)	0.074	5,800.58	0.53	0.53
	696 568	1592007351503 1580001589053	EHV Site Specific (LLFC 696) EHV Site Specific (LLFC 568)	0.371 0.055	2,741.02 5,753.04	2.10 0.70	2.10 0.70
	569	1580001659366	EHV Site Specific (LLFC 569 & 810)	0.010	332.21	0.70	0.57
	571	1580001713590 1580001713605	EHV Site Specific (LLFC 571 & 812)		18.46	0.55	0.55
	572	TBC	EHV Site Specific (LLFC 572 & 813)	0.601	1.35	0.92	0.92
	573		EHV Site Specific (LLFC 573 & 814)		7.83	0.56	0.56
	574 575		EHV Site Specific (LLFC 574 & 815) EHV Site Specific (LLFC 575)	0.030	6,871.26 21,476.87	0.77	0.77
	575		EHV Site Specific (LLFC 575) EHV Site Specific (LLFC 576 & 816)		715.33	1.27	1.27
	570	1500001010/54			10.00	1.55	1.55

Annex 2a - Schedule of Import Charges for use of the Distribution System by Designated EHV Properties (including LDNOs with Designated EHV Properties/end-users).

Import Unique Identifier	LLFC	Import MPANs/MSIDs	Name	Import Super Red unit charge (p/kWh)	Import fixed charge (p/day)	Import capacity charge (p/kVA/day)	Import exceeded capacity charge (p/kVA/day)
	577	1580001831860	EHV Site Specific (LLFC 577 & 817)	0.373	0.41	1.94	1.94
	578	1580001831994	EHV Site Specific (LLFC 578 & 818)		254.07	1.31	1.31
	579	1580001832710	EHV Site Specific (LLFC 579 & 819)	0.011	63.44	1.48	1.48
	900	1580001846217	EHV Site Specific (LLFC 900 & 820)	0.171	0.62	1.98	1.98
	901	1580001857167 1580001857176	EHV Site Specific (LLFC 901)		73,882.20	1.41	1.41

## Annex 2b - Schedule of Export Charges for use of the Distribution System by Designated EHV Properties (including LDNOs with Designated EHV Properties/end-users).

Northern Powergrid (Northeast) Plc - Effective from 1 April 2026 - Final Designated EHV export charges

Export Unique Identifier	LLFC	Export MPANs/MSIDs	Name	Sup unit	er Red charge kWh)	Export fixed charge (p/day)	Export capacity charge (p/kVA/day)	Export exceeded capacity charge (p/kVA/day)
	727	MSID_7300	EHV Site Specific (LLFC 604 & 727)			1,454.93	0.05	0.05
	811	1574000332667	EHV Site Specific (LLFC 570 & 811)	(	0.457)	926.53	0.05	0.05
	704	1594001073116	EHV Site Specific (LLFC 612 & 704)	(	0.066)	614.36	0.05	0.05
	709	1594001055250	EHV Site Specific (LLFC 614 & 709)			973.48	0.05	0.05
	710	159400000038	EHV Site Specific (LLFC 619 & 710)	(	0.465)	1,714.74	0.05	0.05
	711	1594001036578	EHV Site Specific (LLFC 622 & 711)	(	0.324)	415.02	0.05	0.05
	804	1574000324772	EHV Site Specific (LLFC 624 & 804)			1,071.35	0.05	0.05
	748	1594001006893	EHV Site Specific (LLFC 625 & 748)	(	0.083)	31.66	0.05	0.05
	729	1574000199083	EHV Site Specific (LLFC 627 & 729)					
	728	1594001141547	EHV Site Specific (LLFC 637 & 728)	(	0.041)	1,726.88	0.05	0.05
	759	1574000275033	EHV Site Specific (LLFC 680 & 759)			127.20	0.05	0.05
	760	1574000283735	EHV Site Specific (LLFC 681 & 760)			3,022.95	0.05	0.05
	761	MSID_7448	EHV Site Specific (LLFC 544 & 761)			743.07	0.05	0.05
	762	1574000285644	EHV Site Specific (LLFC 682 & 762)	(	0.066)	1,924.50	0.05	0.05
	763	159400000029	EHV Site Specific (LLFC 683 & 763)			777.92	0.05	0.05
	764	1574000298500	EHV Site Specific (LLFC 684 & 764)	(	0.046)	2,627.38	0.05	0.05
	765	1574000302403	EHV Site Specific (LLFC 685 & 765)			584.91	0.05	0.05
	766	1574000303940 1574000303959	EHV Site Specific (LLFC 686 & 766)			14,165.60	0.05	0.05
	767	1574000309384	EHV Site Specific (LLFC 688 & 767)			620.44	0.05	0.05
	768	1574000309375	EHV Site Specific (LLFC 689 & 768)			2,639.05	0.05	0.05
	782	1574000306374	EHV Site Specific (LLFC 690 & 782)			987.05	0.05	0.05
	783	1574000307917	EHV Site Specific (LLFC 540 & 783)	(	0.009)	255.35	0.05	0.05
	784	1574000308405	EHV Site Specific (LLFC 541 & 784)	(	0.066)	2,132.97	0.05	0.05
	785	1574000315040	EHV Site Specific (LLFC 542 & 785)			411.46	0.05	0.05
	787 788	1574000324470 1574000324461	EHV Site Specific (LLFC 547 & 787)			886.53 4,336.16	0.05	0.05
	789	1574000327286 1574300360030	EHV Site Specific (LLFC 548 & 788) EHV Site Specific (LLFC 549 & 789)			13,339.00	0.05	0.05
	806	MSID_7333	EHV Site Specific (LLFC 560 & 806)			1,371.43	0.05	0.05
	807	1574000328420	EHV Site Specific (LLFC 561 & 807)			10,688.54	0.05	0.05
	802	1574000324790	EHV Site Specific (LLFC 563 & 802)			128.85	0.05	0.05
	769	1574000324781	EHV Site Specific (LLFC 562 & 769)			128.85	0.05	0.05
	803	MSID_7354	EHV Site Specific (LLFC 564 & 803)			228.35	0.05	0.05
	805	1574000327505	EHV Site Specific (LLFC 565 & 805)	(	0.013)	520.93	0.05	0.05
	809	1574000328810	EHV Site Specific (LLFC 567 & 809)			623.46	0.05	0.05
	808	1574000328094	EHV Site Specific (LLFC 566 & 808)	(	0.004)	1,891.74	0.05	0.05
	810	1574000332338	EHV Site Specific (LLFC 569 & 810)	(	0.010)	897.52	0.05	0.05
	812	1574200335241 1574200335250	EHV Site Specific (LLFC 571 & 812)			615.42	0.05	0.05
	813	TBC	EHV Site Specific (LLFC 572 & 813)			128.86	0.05	0.05
	814	1574200338093	EHV Site Specific (LLFC 573 & 814)			415.67	0.05	0.05
	815	1574200341272	EHV Site Specific (LLFC 574 & 815)			1,005.52	0.05	0.05
	816	1574200423873	EHV Site Specific (LLFC 576 & 816)			715.68	0.05	0.05
	817	1574200479671	EHV Site Specific (LLFC 577 & 817)			129.81	0.05	0.05
	818	1574200479802	EHV Site Specific (LLFC 578 & 818)			254.19	0.05	0.05
	819	1574200481341	EHV Site Specific (LLFC 579 & 819)	(	0.013)	66.78	0.05	0.05
	820	1574200497722	EHV Site Specific (LLFC 900 & 820)			149.80	0.05	0.05

Annex 3 - Schedule of Charges for use of the Distribution System to Preserved/Additional LLFC Classes

Northern Powergrid (Northeast) Plc has no preserved charges/additional LLFCs

# Annex 4 - Charges applied to LDNOs with HV/LV end users Northern Powergrid (Northeast) Plc - Effective from 1 April 2026 - Final LDNO tariffs

Northern Fowerging (Northeast) File Effective						
Time Bands for LV and HV Designated Properties						
Time periods Red Time Band Amber Time Band Green Time						
Monday to Friday (Including Bank Holidays) All Year	16:00 to 19:30	08:00 to 16:00 19:30 to 22:00	00:00 to 08:00 22:00 to 24:00			
Saturday and Sunday All Year			00:00 to 24:00			
Notes All the above times are in UK Clock time						

Time Bands for Unmetered Properties							
Black Time Band Yellow Time Band Green Time Ban							
Monday to Friday (Including Bank Holidays) November to February Inclusive	16:00 to 19:30	08:00 to 16:00 19:30 to 22:00	00:00 to 08:00 22:00 to 24:00				
Monday to Friday (Including Bank Holidays) April to October Inclusive and March	08:00 to 22:00 00:00 to 08:00 22:00 to 24:00						
Saturday and Sunday All year			00:00 to 24:00				
Notes	All the above times are in UK Clock time						

					Notes		All the above times a		
Tariff name	Unique billing identifier	PCs	Red/black unit charge p/kWh	Amber/yellow unit charge p/kWh	Green unit charge p/kWh	Fixed charge p/MPAN/day	Capacity charge p/kVA/day	Exceeded capacity charge p/kVA/day	Reactive power charge p/kVArh
LDNO LV: Domestic Aggregated or CT with Residual	150, 151, 199	0, 1, 2	6.631	1.004	0.141	10.60			
LDNO LV: Domestic Aggregated (related MPAN)	152	2	6.631	1.004	0.141				
LDNO LV: Non-Domestic Aggregated or CT No Residual	49	0, 3, 4, 5-8	7.565	1.146	0.161	8.68			
LDNO LV: Non-Domestic Aggregated or CT Band 1	153, 154, 156,	0, 3, 4, 5-8	7.565	1.146	0.161	9.87			
LDNO LV: Non-Domestic Aggregated or CT Band 2	206 60	0, 3, 4, 5-8	7.565	1.146	0.161	11.92			
LDNO LV: Non-Domestic Aggregated or CT Band 3	80	0, 3, 4, 5-8	7.565	1.146	0.161	15.66			
LDNO LV: Non-Domestic Aggregated or CT Band 4	100	0, 3, 4, 5-8	7.565	1.146	0.161	27.48			
LDNO LV: Non-Domestic Aggregated (related MPAN)	155	4	7.565	1.146	0.161	277.10			
LDNO LV: LV Site Specific No Residual	133	0	5.028	0.741	0.106	8.99	3.23	3.23	0.096
			5.028	0.741	0.106	40.35	3.23	3.23	0.096
LDNO LV: LV Site Specific Band 1	157	0							
LDNO LV: LV Site Specific Band 2	140	0	5.028	0.741	0.106	76.64	3.23	3.23	0.096
LDNO LV: LV Site Specific Band 3	342	0	5.028	0.741	0.106	114.90	3.23	3.23	0.096
LDNO LV: LV Site Specific Band 4	343 37, 38, 39, 40,	0	5.028	0.741	0.106	284.89	3.23	3.23	0.096
LDNO LV: Unmetered Supplies	170	0, 1, 8	19.755	1.070	0.294				
LDNO LV: LV Generation Aggregated	172	0, 8	(7.736)	(1.171)	(0.165)				
LDNO LV: LV Generation Site Specific	173, 174	0	(7.736)	(1.171)	(0.165)				0.130
LDNO HV: Domestic Aggregated or CT with Residual	158, 159, 207	0, 1, 2	4.453	0.674	0.095	7.12			
LDNO HV: Domestic Aggregated (Related MPAN)	160	2	4.453	0.674	0.095				
LDNO HV: Non-Domestic Aggregated or CT No Residual	200	0, 3, 4, 5-8	5.081	0.769	0.108	5.83			
LDNO HV: Non-Domestic Aggregated or CT Band 1	161, 162, 164, 208	0, 3, 4, 5-8	5.081	0.769	0.108	6.63			
LDNO HV: Non-Domestic Aggregated or CT Band 2	219	0, 3, 4, 5-8	5.081	0.769	0.108	8.01			
LDNO HV: Non-Domestic Aggregated or CT Band 3	220	0, 3, 4, 5-8	5.081	0.769	0.108	10.52			
LDNO HV: Non-Domestic Aggregated or CT Band 4	226	0, 3, 4, 5-8	5.081	0.769	0.108	18,46			
LDNO HV: Non-Domestic Aggregated (related MPAN)	163	4	5.081	0.769	0.108				
LDNO HV: LV Site Specific No Residual	227	0	3.377	0.497	0.071	6.04	2.17	2.17	0.064
LDNO HV: LV Site Specific Band 1	165	0	3.377	0.497	0.071	27.10	2.17	2.17	0.064
LDNO HV: LV Site Specific Band 2	228	0	3.377	0.497	0.071	51.47	2.17	2.17	0.064
LDNO HV: LV Site Specific Band 3	229	0	3.377	0.497	0.071	77.16	2.17	2.17	0.064
LDNO HV: LV Site Specific Band 4	230	0	3.377	0.497	0.071	191.33	2.17	2.17	0.064
LDNO HV: LV Sub Site Specific No Residual	231	0	3.129	0.423	0.063	10.30	3.48	3.48	0.059
LDNO HV: LV Sub Site Specific Band 1	166	0	3,129	0.423	0.063	46.19	3.48	3.48	0.059
LDNO HV: LV Sub Site Specific Band 2	232	0	3,129	0.423	0.063	87.72	3.48	3.48	0.059
LDNO HV: LV Sub Site Specific Band 3	233	0	3,129	0.423	0.063	131,51	3.48	3.48	0.059
LDNO HV: LV Sub Site Specific Band 4	234	0	3.129	0.423	0.063	326.08	3.48	3.48	0.059
LDNO HV: HV Site Specific No Residual	235	0	2.826	0.355	0.054	262.95	4.65	4.65	0.052
LDNO HV: HV Site Specific Band 1	167	0	2.826	0.355	0.054	566.07	4.65	4.65	0.052
LDNO HV: HV Site Specific Band 2	236	0	2.826	0.355	0.054	1093.12	4.65	4.65	0.052
LDNO HV: HV Site Specific Band 3	237	0	2.826	0.355	0.054	1746.65	4.65	4.65	0.052
LDNO HV: HV Site Specific Band 4	238	0	2.826	0.355	0.054	4303,26	4.65	4.65	0.052
LDNO HV: Unmetered Supplies	41, 42, 43, 44, 171	0, 1, 8	13.267	0.718	0.197				
LDNO HV: LV Generation Aggregated	175	0, 8	(7.736)	(1.171)	(0.165)				
LDNO HV: LV Sub Generation Aggregated	176	8	(6.518)	(0.972)	(0.138)				
LDNO HV: LV Generation Site Specific	177, 178	0	(7.736)	(1.171)	(0.165)				0.130
LDNO HV: LV Sub Generation Site Specific	179, 180	0	(6.518)	(0.972)	(0.138)				0.122
LDNO HV: HV Generation Site Specific	181, 182	0	(3.884)	(0.525)	(0.078)				0.108
LDNO HVplus: Domestic Aggregated or CT with Residual	50, 51, 209	0, 1, 2	3.089	0.468	0.066	4.94			
LDNO HVplus: Domestic Aggregated (related MPAN)	52	2	3.089	0.468	0.066				
LDNO HVplus: Non-Domestic Aggregated or CT No Residual	239	0, 3, 4, 5-8	3,525	0.534	0.075	4.04			
LDNO HVplus: Non-Domestic Aggregated or CT Band 1	53, 54, 56, 210	0, 3, 4, 5-8	3.525	0.534	0.075	4.60			
LDNO HVplus: Non-Domestic Aggregated or CT Band 2	240	0, 3, 4, 5-8	3.525	0.534	0.075	5.56			
LDNO HVplus: Non-Domestic Aggregated or CT Band 3	241	0, 3, 4, 5-8	3.525	0.534	0.075	7.30			
	-11	0, 0, 4, 5 0							

## Annex 4 - Charges applied to LDNOs with HV/LV end users

Tariff name	Unique billing identifier	PCs	Red/black unit charge p/kWh	Amber/yellow unit charge p/kWh	Green unit charge p/kWh	Fixed charge p/MPAN/day	Capacity charge p/kVA/day	Exceeded capacity charge p/kVA/day	Reactive power charge p/kVArh
LDNO HVplus: Non-Domestic Aggregated or CT Band 4	242	0, 3, 4, 5-8	3.525	0.534	0.075	12.80			
LDNO HVplus: Non-Domestic Aggregated (related MPAN)	55	4	3.525	0.534	0.075				
LDNO HVplus: LV Site Specific No Residual	243	0	2.343	0.345	0.049	4.19	1.51	1.51	0.045
LDNO HVplus: LV Site Specific Band 1	57	0	2.343	0.345	0.049	18.80	1.51	1.51	0.045
LDNO HVplus: LV Site Specific Band 2	244	0	2.343	0.345	0.049	35,71	1.51	1.51	0.045
LDNO HVplus: LV Site Specific Band 3	245	0	2.343	0.345	0.049	53,53	1.51	1.51	0.045
LDNO HVplus: LV Site Specific Band 4	246	0	2.343	0.345	0.049	132.73	1.51	1.51	0.045
LDNO HVplus: LV Sub Site Specific No Residual	247	0	2.141	0.289	0.043	7.04	2.38	2.38	0.040
LDNO HVplus: LV Sub Site Specific Band 1	58	0	2.141	0.289	0.043	31.60	2.38	2.38	0.040
LDNO HVplus: LV Sub Site Specific Band 2	248	0	2.141	0.289	0.043	60.02	2,38	2,38	0.040
LDNO HVplus: LV Sub Site Specific Band 3	250	0	2.141	0.289	0.043	89.98	2.38	2.38	0.040
LDNO HVplus: LV Sub Site Specific Band 4	252	0	2,141	0.289	0.043	223.10	2.38	2.38	0.040
LDNO HVplus: HV Site Specific No Residual	254	0	1.913	0.240	0.037	177.99	3.15	3.15	0.035
LDNO HVplus: HV Site Specific Band 1	59	0	1.913	0.240	0.037	383.17	3.15	3.15	0.035
LDNO HVplus: HV Site Specific Band 2	255	0	1.913	0.240	0.037	739.94	3.15	3.15	0.035
LDNO HVplus: HV Site Specific Band 3	258	0	1.913	0.240	0.037	1182.32	3.15	3,15	0.035
LDNO HVplus: HV Site Specific Band 4	250	0	1.913	0.240	0.037	2912.89	3.15	3,15	0.035
LDNO Hyplus: Hy Site Specific Band 4			9.204	0.498	0.137	2712,07	5.15	3,13	5,055
	45, 46, 47, 48, 61	0, 1, 8			(0.076)				
LDNO HVplus: LV Generation Aggregated	62	0, 8	(3.574)	(0.541)					
LDNO HVplus: LV Sub Generation Aggregated	63	8	(3.664)	(0.546)	(0.077)				0.040
LDNO HVplus: LV Generation Site Specific	64, 65	0	(3.574)	(0.541)	(0.076)				0.060
LDNO HVplus: LV Sub Generation Site Specific	66, 67	0	(3.664)	(0.546)	(0.077)				0.069
LDNO HVplus: HV Generation Site Specific	68, 69	0	(3.884)	(0.525)	(0.078)	70.64			0.108
LDNO EHV: Domestic Aggregated or CT with Residual	70, 71, 211	0, 1, 2	2.148	0.325	0.046	3,43			
LDNO EHV: Domestic Aggregated (related MPAN)	72	2	2.148	0.325	0.046				
LDNO EHV: Non-Domestic Aggregated or CT No Residual	260	0, 3, 4, 5-8	2.451	0.371	0.052	2.81			
LDNO EHV: Non-Domestic Aggregated or CT Band 1	73, 74, 76, 212	0, 3, 4, 5-8	2.451	0.371	0.052	3.20			
LDNO EHV: Non-Domestic Aggregated or CT Band 2	261	0, 3, 4, 5-8	2.451	0.371	0.052	3,86			
LDNO EHV: Non-Domestic Aggregated or CT Band 3	262	0, 3, 4, 5-8	2,451	0.371	0.052	5.07			
LDNO EHV: Non-Domestic Aggregated or CT Band 4	263	0, 3, 4, 5-8	2.451	0.371	0.052	8.90			
LDNO EHV: Non-Domestic Aggregated (related MPAN)	75	4	2.451	0.371	0.052				
LDNO EHV: LV Site Specific No Residual	266	0	1.629	0.240	0.034	2.91	1.05	1.05	0.031
LDNO EHV: LV Site Specific Band 1	77	0	1.629	0.240	0.034	13.07	1.05	1.05	0.031
LDNO EHV: LV Site Specific Band 2	269	0	1.629	0.240	0.034	24.83	1.05	1.05	0.031
LDNO EHV: LV Site Specific Band 3	270	0	1.629	0.240	0.034	37.22	1.05	1.05	0.031
LDNO EHV: LV Site Specific Band 4	271	0	1.629	0.240	0.034	92.28	1.05	1.05	0.031
LDNO EHV: LV Sub Site Specific No Residual	272	0	1.489	0.201	0.030	4.90	1.65	1.65	0.028
LDNO EHV: LV Sub Site Specific Band 1	78	0	1.489	0.201	0.030	21.97	1.65	1.65	0.028
LDNO EHV: LV Sub Site Specific Band 2	273	0	1.489	0.201	0.030	41.73	1.65	1.65	0.028
LDNO EHV: LV Sub Site Specific Band 3	274	0	1.489	0.201	0.030	62.56	1.65	1.65	0.028
LDNO EHV: LV Sub Site Specific Band 4	275	0	1.489	0.201	0.030	155.12	1.65	1.65	0.028
LDNO EHV: HV Site Specific No Residual	279	0	1.330	0.167	0.026	123.75	2.19	2.19	0.025
LDNO EHV: HV Site Specific Band 1	79	0	1.330	0.167	0.026	266.41	2.19	2.19	0.025
LDNO EHV: HV Site Specific Band 2	280	0	1.330	0.167	0.026	514.47	2.19	2.19	0.025
LDNO EHV: HV Site Specific Band 3	281	0	1.330	0.167	0.026	822.04	2.19	2.19	0.025
LDNO EHV: HV Site Specific Band 4	282	0	1.330	0.167	0.026	2025.28	2.19	2.19	0.025
LDNO EHV: Unmetered Supplies	183, 184, 185,	0, 1, 8	6.399	0.347	0.095				
LDNO EHV: LV Generation Aggregated	186. 81 82	0, 8	(2.485)	(0.376)	(0.053)				
LDNO EHV: LV Sub Generation Aggregated	83	8	(2.547)	(0.380)	(0.053)				
LDNO EHV: LV Generation Site Specific	84, 85	0	(2.485)	(0.376)	(0.054)				0.042
LDNO EHV: LV Sub Generation Site Specific	86, 87	0	(2.547)	(0.380)	(0.053)				0.042
LDNO EHV: LV Sub Generation Site Specific	88, 89	0	(2.701)	(0.365)	(0.054)	49.12			0.048
LDNO 132kV/EHV: Domestic Aggregated or CT with Residual	90, 91, 213		1.423	0.216	0.030	2,28			0.075
LDNO 132KV/EHV: Domestic Aggregated or CT with Residual		0, 1, 2			0.030	2,23			
	92	2	1.423	0.216	0.030	1 94			
LDNO 132kV/EHV: Non-Domestic Aggregated or CT No Residual	283	0, 3, 4, 5-8	1.624	0.246		1.86			
LDNO 132kV/EHV: Non-Domestic Aggregated or CT Band 1	93, 94, 96, 214	0, 3, 4, 5-8	1.624	0.246	0.035	2,12			
LDNO 132kV/EHV: Non-Domestic Aggregated or CT Band 2	286	0, 3, 4, 5-8	1.624	0.246	0.035	2.56			
LDNO 132kV/EHV: Non-Domestic Aggregated or CT Band 3	289	0, 3, 4, 5-8	1.624	0.246	0.035	3.36			
LDNO 132kV/EHV: Non-Domestic Aggregated or CT Band 4	290	0, 3, 4, 5-8	1.624	0.246	0.035	5.90			
LDNO 132kV/EHV: Non-Domestic Aggregated (related MPAN)	95	4	1.624	0.246	0.035				
LDNO 132kV/EHV: LV Site Specific No Residual	291	0	1.079	0.159	0.023	1.93	0.69	0.69	0.021
LDNO 132kV/EHV: LV Site Specific Band 1	97	0	1.079	0.159	0.023	8.66	0.69	0.69	0.021

## Annex 4 - Charges applied to LDNOs with HV/LV end users

Tariff name	Unique billing identifier	PCs	Red/black unit charge p/kWh	Amber/yellow unit charge p/kWh	Green unit charge p/kWh	Fixed charge p/MPAN/day	Capacity charge p/kVA/day	Exceeded capacity charge p/kVA/day	Reactive power charge p/kVArh
LDNO 132kV/EHV: LV Site Specific Band 2	292	0	1.079	0.159	0.023	16.45	0.69	0.69	0.021
LDNO 132kV/EHV: LV Site Specific Band 3	295	0	1.079	0.159	0.023	24.66	0.69	0.69	0.021
LDNO 132kV/EHV: LV Site Specific Band 4	296	0	1.079	0.159	0.023	61.15	0.69	0.69	0.021
LDNO 132kV/EHV; LV Sub Site Specific No Residual	297	0	0.986	0.133	0.020	3,25	1.10	1.10	0.019
LDNO 132kV/EHV: LV Sub Site Specific Band 1	98	0	0.986	0.133	0.020	14.56	1.10	1.10	0.019
LDNO 132kV/EHV: LV Sub Site Specific Band 2	298	0	0.986	0.133	0.020	27.65	1.10	1.10	0.019
LDNO 132kV/EHV: LV Sub Site Specific Band 3	299	0	0.986	0.133	0.020	41.45	1.10	1.10	0.019
LDNO 132kV/EHV: LV Sub Site Specific Band 4	300	0	0.986	0.133	0.020	102.78	1.10	1.10	0.019
LDNO 132kV/EHV: HV Site Specific No Residual	302	0	0.881	0.111	0.017	82.00	1.45	1.45	0.016
LDNO 132kV/EHV: HV Site Specific Band 1	99	0	0.881	0.111	0.017	176.52	1.45	1.45	0.016
LDNO 132kV/EHV: HV Site Specific Band 2	305	0	0.881	0.111	0.017	340.87	1.45	1.45	0.016
LDNO 132kV/EHV: HV Site Specific Band 3	306	0	0.881	0.111	0.017	544.66	1.45	1.45	0.016
LDNO 132kV/EHV: HV Site Specific Band 4	307	0	0.881	0.111	0.017	1341.89	1,45	1,45	0.016
LDNO 132kV/EHV: Unmetered Supplies	187, 188, 189,	0, 1, 8	4,240	0.230	0.063				0.010
LDNO 132kV/EHV: LV Generation Aggregated	190. 101 102	0, 1, 8	(1.647)	(0.249)	(0.035)				
LDNO 132kV/EHV: LV Sub Generation Aggregated	102	8		(0.252)	(0.035)				
			(1.688)		(0.035)				0.028
LDNO 132kV/EHV: LV Generation Site Specific	104, 105 106, 107	0	(1.647)	(0.249)	(0.035)				0.028
LDNO 132kV/EHV: LV Sub Generation Site Specific			(1.688)	(0.252)	(0.036)	32.54			0.032
LDNO 132kV/EHV: HV Generation Site Specific	108, 109	0	(1.789)	(0.242)					0.000
LDNO 132kV: Domestic Aggregated or CT with Residual	110, 111, 215	0, 1, 2	0.724	0.110	0.015	1,16			
LDNO 132kV: Domestic Aggregated (related MPAN)	112	2	0.724	0.110	0.015	0.05			
LDNO 132kV: Non-Domestic Aggregated or CT No Residual	308 113, 114, 116,	0, 3, 4, 5-8	0.825	0.125	0.018	0.95			
LDNO 132kV: Non-Domestic Aggregated or CT Band 1	216	0, 3, 4, 5-8	0.825	0.125	0.018	1.08			
LDNO 132kV: Non-Domestic Aggregated or CT Band 2	309	0, 3, 4, 5-8	0.825	0.125	0.018	1.30			
LDNO 132kV: Non-Domestic Aggregated or CT Band 3	310	0, 3, 4, 5-8	0.825	0.125	0.018	1.71			
LDNO 132kV: Non-Domestic Aggregated or CT Band 4	311	0, 3, 4, 5-8	0.825	0.125	0.018	3.00			
LDNO 132kV: Non-Domestic Aggregated (related MPAN)	115	4	0.825	0.125	0.018				
LDNO 132kV: LV Site Specific No Residual	312	0	0.549	0.081	0.012	0.98	0.35	0.35	0.010
LDNO 132kV: LV Site Specific Band 1	117	0	0.549	0.081	0.012	4.40	0.35	0.35	0.010
LDNO 132kV: LV Site Specific Band 2	313	0	0.549	0.081	0.012	8.36	0.35	0.35	0.010
LDNO 132kV: LV Site Specific Band 3	314	0	0.549	0.081	0.012	12.54	0.35	0.35	0.010
LDNO 132kV: LV Site Specific Band 4	315	0	0.549	0.081	0.012	31.09	0.35	0.35	0.010
LDNO 132kV: LV Sub Site Specific No Residual	316	0	0.501	0.068	0.010	1.65	0.56	0.56	0.009
LDNO 132kV: LV Sub Site Specific Band 1	118	0	0.501	0.068	0.010	7.40	0.56	0.56	0.009
LDNO 132kV: LV Sub Site Specific Band 2	317	0	0.501	0.068	0.010	14.06	0.56	0.56	0.009
LDNO 132kV: LV Sub Site Specific Band 3	318	0	0.501	0.068	0.010	21.07	0.56	0.56	0.009
LDNO 132kV: LV Sub Site Specific Band 4	319	0	0.501	0.068	0.010	52.25	0.56	0.56	0.009
LDNO 132kV: HV Site Specific No Residual	320	0	0.448	0.056	0.009	41.69	0.74	0.74	0.008
LDNO 132kV: HV Site Specific Band 1	119	0	0.448	0.056	0.009	89.74	0.74	0.74	0.008
LDNO 132kV: HV Site Specific Band 2	321	0	0.448	0.056	0.009	173.29	0.74	0.74	0.008
LDNO 132kV: HV Site Specific Band 3	322	0	0.448	0.056	0.009	276.90	0.74	0.74	0.008
LDNO 132kV: HV Site Specific Band 4	325 191, 192, 193,	0	0.448	0.056	0.009	682.20	0.74	0.74	0.008
LDNO 132kV: Unmetered Supplies	194. 121	0, 1, 8	2.156	0.117	0.032				
LDNO 132kV: LV Generation Aggregated	122	0, 8	(0.837)	(0.127)	(0.018)				
LDNO 132kV: LV Sub Generation Aggregated	123	8	(0.858)	(0.128)	(0.018)				
LDNO 132kV: LV Generation Site Specific	124, 125	0	(0.837)	(0.127)	(0.018)				0.014
LDNO 132kV: LV Sub Generation Site Specific	126, 127	0	(0.858)	(0.128)	(0.018)				0.016
LDNO 132kV: HV Generation Site Specific	128, 129	0	(0.910)	(0.123)	(0.018)	16.54			0.025
LDNO 0000: Domestic Aggregated or CT with Residual	130, 131, 217	0, 1, 2	0.228	0.034	0.005	0.36			
LDNO 0000: Domestic Aggregated (related MPAN)	132	2	0.228	0.034	0.005				
LDNO 0000: Non-Domestic Aggregated or CT No Residual	326 133, 134, 136,	0, 3, 4, 5-8	0.260	0.039	0.006	0.30			
LDNO 0000: Non-Domestic Aggregated or CT Band 1	133, 134, 136, 218	0, 3, 4, 5-8	0.260	0.039	0.006	0.34			
LDNO 0000: Non-Domestic Aggregated or CT Band 2	327	0, 3, 4, 5-8	0.260	0.039	0.006	0.41			
LDNO 0000: Non-Domestic Aggregated or CT Band 3	328	0, 3, 4, 5-8	0.260	0.039	0.006	0.54			
LDNO 0000: Non-Domestic Aggregated or CT Band 4	329	0, 3, 4, 5-8	0.260	0.039	0.006	0.94			
LDNO 0000: Non-Domestic Aggregated (related MPAN)	135	4	0.260	0.039	0.006				
LDNO 0000: LV Site Specific No Residual	330	0	0.173	0.025	0.004	0.31	0.11	0.11	0.003
LDNO 0000: LV Site Specific Band 1	137	0	0.173	0.025	0.004	1.39	0.11	0.11	0.003
LDNO 0000: LV Site Specific Band 2	331	0	0.173	0.025	0.004	2.63	0.11	0.11	0.003
LDNO 0000: LV Site Specific Band 3	332	0	0.173	0.025	0.004	3.94	0.11	0.11	0.003
LDNO 0000: LV Site Specific Band 4	333	0	0.173	0.025	0.004	9.78	0.11	0.11	0.003
LDNO 0000: LV Sub Site Specific No Residual	334	0	0,158	0.021	0.003	0,52	0.18	0.18	0.003

## Annex 4 - Charges applied to LDNOs with HV/LV end users

Tariff name	Unique billing identifier	PCs	Red/black unit charge p/kWh	Amber/yellow unit charge p/kWh	Green unit charge p/kWh	Fixed charge p/MPAN/day	Capacity charge p/kVA/day	Exceeded capacity charge p/kVA/day	Reactive power charge p/kVArh
LDNO 0000: LV Sub Site Specific Band 1	138	0	0.158	0.021	0.003	2,33	0.18	0.18	0.003
LDNO 0000: LV Sub Site Specific Band 2	335	0	0,158	0.021	0.003	4.42	0.18	0.18	0.003
LDNO 0000: LV Sub Site Specific Band 3	336	0	0.158	0.021	0.003	6,63	0.18	0.18	0.003
LDNO 0000: LV Sub Site Specific Band 4	337	0	0.158	0.021	0.003	16.44	0.18	0.18	0.003
LDNO 0000: HV Site Specific No Residual	338	0	0.141	0.018	0.003	13.12	0.23	0.23	0.003
LDNO 0000: HV Site Specific Band 1	139	0	0.141	0.018	0.003	28.24	0.23	0.23	0.003
LDNO 0000: HV Site Specific Band 2	339	0	0.141	0.018	0.003	54.53	0.23	0.23	0.003
LDNO 0000: HV Site Specific Band 3	340	0	0.141	0.018	0.003	87.12	0.23	0.23	0.003
LDNO 0000: HV Site Specific Band 4	341	0	0.141	0.018	0.003	214.65	0.23	0.23	0.003
LDNO 0000: Unmetered Supplies	195, 196, 197, 198, 141	0, 1, 8	0.678	0,037	0.010				
LDNO 0000: LV Generation Aggregated	142	0, 8	(0.263)	(0.040)	(0.006)				
LDNO 0000: LV Sub Generation Aggregated	143	8	(0.270)	(0.040)	(0.006)				
LDNO 0000: LV Generation Site Specific	144, 145	0	(0.263)	(0.040)	(0.006)				0.004
LDNO 0000: LV Sub Generation Site Specific	146, 147	0	(0.270)	(0.040)	(0.006)				0.005
LDNO 0000: HV Generation Site Specific	148, 149	0	(0.286)	(0.039)	(0.006)	5,21			0.008

Annex 5 - Schedule of Line Loss Factors

Page left intentionally blank - see 4.10

Annex 6 - Schedule of Charges for new or amended Designated EHV Properties

New or Amended Charges for Designated EHV Properties can be found in the relevant 'Addendum' spreadsheet published on our website, as updated from time to time.

Northern Powergrid (Northeast) Plc - Effective from 1 April 2026 - Final Supplier of Last Resort and Eligible Bad Debt Pass-Through Costs

Tariff name	Open LLFCs / LDNO unique billing identifier	PCs	Supplier of Last Resort Fixed charge adder* p/MPAN/day	Eligible Bad Debt Fixed charge adder** p/MPAN/day
Domestic Aggregated or CT with Residual	1A, 1AH, 1, 2, 249	0, 1, 2	0.00	0.00
Non-Domestic Aggregated or CT No Residual	2Z, 2ZH	0, 3, 4, 5-8		0.00
Non-Domestic Aggregated or CT Band 1	2A, 2AH	0, 3, 4, 5-8		0.00
Non-Domestic Aggregated or CT Band 2	2B, 2BH	0, 3, 4, 5-8		0.00
Non-Domestic Aggregated or CT Band 3	2C, 2CH	0, 3, 4, 5-8		0.00
Non-Domestic Aggregated or CT Band 4	2D, 2DH	0, 3, 4, 5-8		0.00
LV Site Specific No Residual	5Z	0		0.00
LV Site Specific Band 1	5A	0		0.00
LV Site Specific Band 2	5B	0		0.00
LV Site Specific Band 3	5C	0		0.00
LV Site Specific Band 4	5D	0		0.00
LV Sub Site Specific No Residual	6Z	0		0.00
LV Sub Site Specific Band 1	6A	0		0.00
LV Sub Site Specific Band 2	6B	0		0.00
LV Sub Site Specific Band 3	6C	0		0.00
LV Sub Site Specific Band 4	6D	0		0.00
HV Site Specific No Residual	72	0		0.00
HV Site Specific Band 1	7A	0		0.00
HV Site Specific Band 2	7B	0		0.00
HV Site Specific Band 3	7C	0		0.00
HV Site Specific Band 4	7D	0		0.00
LDNO LV: Domestic Aggregated or CT with Residual	150, 151, 199	0, 1, 2	0.00	0.00
LDNO LV: Non-Domestic Aggregated or CT No Residual	49	0, 3, 4, 5-8		0.00
LDNO LV: Non-Domestic Aggregated or CT Band 1	153, 154, 156, 206	0, 3, 4, 5-8		0.00
LDNO LV: Non-Domestic Aggregated or CT Band 2	60	0, 3, 4, 5-8		0.00
LDNO LV: Non-Domestic Aggregated or CT Band 3	80	0, 3, 4, 5-8		0.00
LDNO LV: Non-Domestic Aggregated or CT Band 4	100	0, 3, 4, 5-8		0.00
LDNO LV: LV Site Specific No Residual	120	0		0.00
LDNO LV: LV Site Specific Band 1	157	0		0.00

Tariff name	Open LLFCs / LDNO unique billing identifier	PCs	Supplier of Last Resort Fixed charge adder* p/MPAN/day	Eligible Bad Debt Fixed charge adder** p/MPAN/day
LDNO LV: LV Site Specific Band 2	140	0		0.00
LDNO LV: LV Site Specific Band 3	342	0		0.00
LDNO LV: LV Site Specific Band 4	343	0		0.00
LDNO HV: Domestic Aggregated or CT with Residual	158, 159, 207	0, 1, 2	0.00	0.00
LDNO HV: Non-Domestic Aggregated or CT No Residual	200	0, 3, 4, 5-8		0.00
LDNO HV: Non-Domestic Aggregated or CT Band 1	161, 162, 164, 208	0, 3, 4, 5-8		0.00
LDNO HV: Non-Domestic Aggregated or CT Band 2	219	0, 3, 4, 5-8		0.00
LDNO HV: Non-Domestic Aggregated or CT Band 3	220	0, 3, 4, 5-8		0.00
LDNO HV: Non-Domestic Aggregated or CT Band 4	226	0, 3, 4, 5-8		0.00
LDNO HV: LV Site Specific No Residual	227	0		0.00
LDNO HV: LV Site Specific Band 1	165	0		0.00
LDNO HV: LV Site Specific Band 2	228	0		0.00
LDNO HV: LV Site Specific Band 3	229	0		0.00
LDNO HV: LV Site Specific Band 4	230	0		0.00
LDNO HV: LV Sub Site Specific No Residual	231	0		0.00
LDNO HV: LV Sub Site Specific Band 1	166	0		0.00
LDNO HV: LV Sub Site Specific Band 2	232	0		0.00
LDNO HV: LV Sub Site Specific Band 3	233	0		0.00
LDNO HV: LV Sub Site Specific Band 4	234	0		0.00
LDNO HV: HV Site Specific No Residual	235	0		0.00
LDNO HV: HV Site Specific Band 1	167	0		0.00
LDNO HV: HV Site Specific Band 2	236	0		0.00
LDNO HV: HV Site Specific Band 3	237	0		0.00
LDNO HV: HV Site Specific Band 4	238	0		0.00
LDNO HVplus: Domestic Aggregated or CT with Residual	50, 51, 209	0, 1, 2	0.00	0.00
LDNO HVplus: Non-Domestic Aggregated or CT No Residual	239	0, 3, 4, 5-8		0.00
LDNO HVplus: Non-Domestic Aggregated or CT Band 1	53, 54, 56, 210	0, 3, 4, 5-8		0.00
LDNO HVplus: Non-Domestic Aggregated or CT Band 2	240	0, 3, 4, 5-8		0.00
LDNO HVplus: Non-Domestic Aggregated or CT Band 3	241	0, 3, 4, 5-8		0.00
LDNO HVplus: Non-Domestic Aggregated or CT Band 4	242	0, 3, 4, 5-8		0.00
LDNO HVplus: LV Site Specific No Residual	243	0		0.00

Tariff name	Open LLFCs / LDNO unique billing identifier	-	Supplier of Last Resort Fixed charge adder* p/MPAN/day	Eligible Bad Debt Fixed charge adder** p/MPAN/day
LDNO HVplus: LV Site Specific Band 1	57	0		0.00
LDNO HVplus: LV Site Specific Band 2	244	0		0.00
LDNO HVplus: LV Site Specific Band 3	245	0		0.00
LDNO HVplus: LV Site Specific Band 4	246	0		0.00
LDNO HVplus: LV Sub Site Specific No Residual	247	0		0.00
LDNO HVplus: LV Sub Site Specific Band 1	58	0		0.00
LDNO HVplus: LV Sub Site Specific Band 2	248	0		0.00
LDNO HVplus: LV Sub Site Specific Band 3	250	0		0.00
LDNO HVplus: LV Sub Site Specific Band 4	252	0		0.00
LDNO HVplus: HV Site Specific No Residual	254	0		0.00
LDNO HVplus: HV Site Specific Band 1	59	0		0.00
LDNO HVplus: HV Site Specific Band 2	255	0		0.00
LDNO HVplus: HV Site Specific Band 3	258	0		0.00
LDNO HVplus: HV Site Specific Band 4	259	0		0.00
LDNO EHV: Domestic Aggregated or CT with Residual	70, 71, 211	0, 1, 2	0.00	0.00
LDNO EHV: Non-Domestic Aggregated or CT No Residual	260	0, 3, 4, 5-8		0.00
LDNO EHV: Non-Domestic Aggregated or CT Band 1	73, 74, 76, 212	0, 3, 4, 5-8		0.00
LDNO EHV: Non-Domestic Aggregated or CT Band 2	261	0, 3, 4, 5-8		0.00
LDNO EHV: Non-Domestic Aggregated or CT Band 3	262	0, 3, 4, 5-8		0.00
LDNO EHV: Non-Domestic Aggregated or CT Band 4	263	0, 3, 4, 5-8		0.00
LDNO EHV: LV Site Specific No Residual	266	0		0.00
LDNO EHV: LV Site Specific Band 1	77	0		0.00
LDNO EHV: LV Site Specific Band 2	269	0		0.00
LDNO EHV: LV Site Specific Band 3	270	0		0.00
LDNO EHV: LV Site Specific Band 4	271	0		0.00
LDNO EHV: LV Sub Site Specific No Residual	272	0		0.00
LDNO EHV: LV Sub Site Specific Band 1	78	0		0.00
LDNO EHV: LV Sub Site Specific Band 2	273	0		0.00
LDNO EHV: LV Sub Site Specific Band 3	274	0		0.00
LDNO EHV: LV Sub Site Specific Band 4	275	0		0.00
LDNO EHV: HV Site Specific No Residual	279	0		0.00

Tariff name	Open LLFCs / LDNO unique billing identifier	PCs	Supplier of Last Resort Fixed charge adder* p/MPAN/day	Eligible Bad Debt Fixed charge adder** p/MPAN/day
LDNO EHV: HV Site Specific Band 1	79	0		0.00
LDNO EHV: HV Site Specific Band 2	280	0		0.00
LDNO EHV: HV Site Specific Band 3	281	0		0.00
LDNO EHV: HV Site Specific Band 4	282	0		0.00
LDNO 132kV/EHV: Domestic Aggregated or CT with Residual	90, 91, 213	0, 1, 2	0.00	0.00
LDNO 132kV/EHV: Non-Domestic Aggregated or CT No Residual	283	0, 3, 4, 5-8		0.00
LDNO 132kV/EHV: Non-Domestic Aggregated or CT Band 1	93, 94, 96, 214	0, 3, 4, 5-8		0.00
LDNO 132kV/EHV: Non-Domestic Aggregated or CT Band 2	286	0, 3, 4, 5-8		0.00
LDNO 132kV/EHV: Non-Domestic Aggregated or CT Band 3	289	0, 3, 4, 5-8		0.00
LDNO 132kV/EHV: Non-Domestic Aggregated or CT Band 4	290	0, 3, 4, 5-8		0.00
LDNO 132kV/EHV: LV Site Specific No Residual	291	0		0.00
LDNO 132kV/EHV: LV Site Specific Band 1	97	0		0.00
LDNO 132kV/EHV: LV Site Specific Band 2	292	0		0.00
LDNO 132kV/EHV: LV Site Specific Band 3	295	0		0.00
LDNO 132kV/EHV: LV Site Specific Band 4	296	0		0.00
LDNO 132kV/EHV: LV Sub Site Specific No Residual	297	0		0.00
LDNO 132kV/EHV: LV Sub Site Specific Band 1	98	0		0.00
LDNO 132kV/EHV: LV Sub Site Specific Band 2	298	0		0.00
LDNO 132kV/EHV: LV Sub Site Specific Band 3	299	0		0.00
LDNO 132kV/EHV: LV Sub Site Specific Band 4	300	0		0.00
LDNO 132kV/EHV: HV Site Specific No Residual	302	0		0.00
LDNO 132kV/EHV: HV Site Specific Band 1	99	0		0.00
LDNO 132kV/EHV: HV Site Specific Band 2	305	0		0.00
LDNO 132kV/EHV: HV Site Specific Band 3	306	0		0.00
LDNO 132kV/EHV: HV Site Specific Band 4	307	0		0.00
LDNO 132kV: Domestic Aggregated or CT with Residual	110, 111, 215	0, 1, 2	0.00	0.00
LDNO 132kV: Non-Domestic Aggregated or CT No Residual	308	0, 3, 4, 5-8		0.00
LDNO 132kV: Non-Domestic Aggregated or CT Band 1	113, 114, 116, 216	0, 3, 4, 5-8		0.00
LDNO 132kV: Non-Domestic Aggregated or CT Band 2	309	0, 3, 4, 5-8		0.00
LDNO 132kV: Non-Domestic Aggregated or CT Band 3	310	0, 3, 4, 5-8		0.00
LDNO 132kV: Non-Domestic Aggregated or CT Band 4	311	0, 3, 4, 5-8		0.00

Tariff name	Open LLFCs / LDNO unique billing identifier	PCs	Supplier of Last Resort Fixed charge adder* p/MPAN/day	Eligible Bad Debt Fixed charge adder** p/MPAN/day
LDNO 132kV: LV Site Specific No Residual	312	0		0.00
LDNO 132kV: LV Site Specific Band 1	117	0		0.00
LDNO 132kV: LV Site Specific Band 2	313	0		0.00
LDNO 132kV: LV Site Specific Band 3	314	0		0.00
LDNO 132kV: LV Site Specific Band 4	315	0		0.00
LDNO 132kV: LV Sub Site Specific No Residual	316	0		0.00
LDNO 132kV: LV Sub Site Specific Band 1	118	0		0.00
LDNO 132kV: LV Sub Site Specific Band 2	317	0		0.00
LDNO 132kV: LV Sub Site Specific Band 3	318	0		0.00
LDNO 132kV: LV Sub Site Specific Band 4	319	0		0.00
LDNO 132kV: HV Site Specific No Residual	320	0		0.00
LDNO 132kV: HV Site Specific Band 1	119	0		0.00
LDNO 132kV: HV Site Specific Band 2	321	0		0.00
LDNO 132kV: HV Site Specific Band 3	322	0		0.00
LDNO 132kV: HV Site Specific Band 4	325	0		0.00
LDNO 0000: Domestic Aggregated or CT with Residual	130, 131, 217	0, 1, 2	0.00	0.00
LDNO 0000: Non-Domestic Aggregated or CT No Residual	326	0, 3, 4, 5-8		0.00
LDNO 0000: Non-Domestic Aggregated or CT Band 1	133, 134, 136, 218	0, 3, <u>4, 5-8</u> 0, 3,		0.00
LDNO 0000: Non-Domestic Aggregated or CT Band 2	327	4, 5-8		0.00
LDNO 0000: Non-Domestic Aggregated or CT Band 3	328	0, 3, 4, <u>5-8</u>		0.00
LDNO 0000: Non-Domestic Aggregated or CT Band 4	329	0, 3, 4, 5-8		0.00
LDNO 0000: LV Site Specific No Residual	330	0		0.00
LDNO 0000: LV Site Specific Band 1	137	0		0.00
LDNO 0000: LV Site Specific Band 2	331	0		0.00
LDNO 0000: LV Site Specific Band 3	332	0		0.00
LDNO 0000: LV Site Specific Band 4	333	0		0.00
LDNO 0000: LV Sub Site Specific No Residual	334	0		0.00
LDNO 0000: LV Sub Site Specific Band 1	138	0		0.00
LDNO 0000: LV Sub Site Specific Band 2	335	0		0.00
LDNO 0000: LV Sub Site Specific Band 3	336	0		0.00
LDNO 0000: LV Sub Site Specific Band 4	337	0		0.00

Annex 7 - Schedule of Charges to recover Excess Supplier of Last Resort pass-through costs

Annex 7 - Schedule of Charges to recover	r Excess Supplier of Last	Resort pass-through costs
--	---------------------------	---------------------------

Tariff name	Open LLFCs / LDNO unique billing identifier	PCs	Supplier of Last Resort Fixed charge adder* p/MPAN/day	Eligible Bad Debt Fixed charge adder** p/MPAN/day
LDNO 0000: HV Site Specific No Residual	338	0		0.00
LDNO 0000: HV Site Specific Band 1	139	0		0.00
LDNO 0000: HV Site Specific Band 2	339	0		0.00
LDNO 0000: HV Site Specific Band 3	340	0		0.00
LDNO 0000: HV Site Specific Band 4	341	0		0.00

\*Supplier of Last Resort pass-through costs allocated to all domestic tariffs with a fixed charge (including LDNO) \*\*Eligible Bad Debt pass-through costs allocated to all metered demand tariffs (including LDNO)